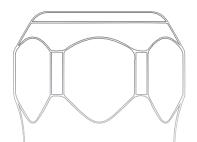
ENGINEERING YOUR SPRAY SOLUTION







GENERAL INDUSTRY **D**ry**M**ASTER

## >>> 140 YEARS OF MASTERING DROPS AND PARTICLES

From the beginning, more than 140 years ago, we have had a soft spot for fine details.

How are desired properties for droplets created? How are they distributed correctly? How can the different processes be optimized? Today, more than 700 employees all over the world seek and find answers to these questions. In our own Development and Technology Center in Metzingen, Germany, we simulate complex spray characteristics, develop state of the art nozzles and test them thoroughly under realistic conditions.

Over all these years, we have acquired a deep understanding of processes in a wide range of industries. Beyond high-performance precision nozzles, we also support our customers in optimizing their processes.

For detailed information about our range of services, please visit: **www.lechler.com** 



### CONTENTS

140 years of mastering drops and particles	2–3
Powder to the people How we help you help your customers	4–5
The art of designing	
a million droplets at once	6
Isn't this a step back?	7
Matter matters Why we have a soft spot for hard carbides	8–9
DryMASTER One unique concept, hundreds of applications	10–11
DryMASTER The new standard for most applications	12–13
DryMASTER CheckValve	•
Keeps unwanted dripping	
under control	14–15
Special products	
Expand your options	16–17
Let's get technical Planning aids to support you	18–19
"Want it all? At once?"	
Welcome to your	
one stop shop	20–21
Assembly at a glance	22
A unique range of air	
atomizing nozzles	23
At your service	23



ECHLER

## >> POWDER TO THE PEOPLE HOW WE HELP YOU HELP YOUR CUSTOMERS

For optimum results in spray drying, an understanding of substances and nozzle design must go hand in hand. We know your products and understand their behavior. And if it is something new to us, our state of the art CFD analysis and high-precision size and velocity measuring apparatus, help us learn how they interact with our spray nozzles. This way, we can advise you comprehensively on the right nozzle, assembly choice and operating parameters to suit your process.

With 5 production sites and 12 subsidiaries worldwide, we have a presence near you and are always happy to provide you with the best possible support.

#### WHY CHOOSE LECHLER?

WORLDWIDE SALES NETWORK PROVIDING LOCAL SUPPORT

YOUR ONE STOP SHOP FOR SPRAY TECHNOLOGY

THE ONLY FDA-COMPLIANT FULL NOZZLE ASSEMBLY

UNIQUE MATERIAL - FOOD-SAFE AND HARDER WEARING

**RAPID DELIVERY** 

FASTER RETURN ON INVESTMENT

DESIGN BACKED BY MULTI MILLION EURO R & D FACILITY







Lechler's DryMASTER series has achieved EU1935/2004 and is both FDA and GB4806 compliant. Choosing Lechler means choosing a safe, hygienic product.





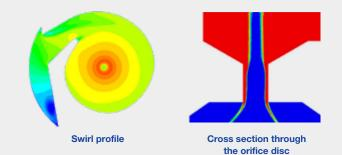


Before we build the nozzle, we design the spray. It always starts with the requirements of the respective application along with the upstream and downstream processes. This applies to spray drying as well. Methods such as CFD make it possible for us to perfectly match the individual components to each other, and achieve an optimum spray pattern with minimal nozzle wear.

#### The centrifugal atomizing nozzle

Centrifugal atomizing nozzles atomize the droplets by pressure alone. This allows for greater throughput and tighter control of the droplets minimizing fines. It also reduces the risk of contamination as well as the operating costs.

The medium fed into the nozzle is set in rotation in the swirl chamber and forms a very rapidly rotating liquid column. Making its way through the orifice disc component, the centrifugal energy of the feed material makes the high velocity column follow the outer wall of the bore. A cross section through the orifice disc shows a hollow cone spray pattern forming a void co-linear with the central axis.



The centrifugal force breaks the liquid into droplets as it leaves the orifice disc. The higher the energy, the finer the droplets. The swirl chamber, orifice disc and operating pressure determine the spray angle, the flow rate and the droplet size.

#### Effects on spray parameters

Example	Pressure at nozzle [bar]	Swirl chamber	Orifice disc [mm/"]	Flow rate [l/h]	Spray angle [°]	Droplet size [µm]
Example A (based on water)	250	SD	1.85/0.073	522	77	47
Example B (based on water)	250	SF	1.85/0.073	792	63	41
Example C (based on water)	250	SD	2.30/0.091	660	78	52

As you can see in Example B, increasing the swirl chamber volume, dramatically increases the flow rate whilst reducing the spray angle by 14° and decreasing the droplet size by 6 µm.

On the other hand, example C shows how increasing the orifice disc size only, increases the flow rate whilst maintaining the spray angle and increasing the droplet size by 5 µm.





Swirl chamber



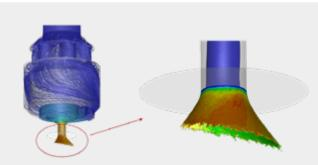


#### One step ahead

In the late 1970s, the first spray drying nozzles with separate orifice discs appeared. Subsequently, various suppliers introduced orifice discs with additional geometric features. Recent CFD investigations by Lechler have shown that these do not bring any functional advantages, and in some cases can impact the homogeneousness of the spray distribution. Our measurements showed that flat orifice discs tend to provide a better spray pattern, which is why we at Lechler rely on short bores for optimal performance.



#### The standard so far: Long bore orifice disc The longer bore causes variable flow velocities, which ultimately create a non-uniform, asymmetrical spray cone.





#### The new benchmark: DryMASTER orifice disc

In comparison, the orifice disc of a DryMASTER nozzle shows a considerably more uniform spray density and speed.

## MATTER MATTERS WHY WE HAVE A SOFT SPOT FOR HARD CARBIDES

An efficient spray drying process depends on spray nozzles with long service life. This means making some of the harder working components from materials that are, well, hard.

At the same time, these components must be hygienic and easy to clean. Tungsten carbide is the common material of choice for this application. However due to its molecular structure, some mediums and even CIP processes can break down the tungsten carbide binder. We therefore need to consider not only abrasion and erosion but also chemical reactions for wear.

Lechler's DryMASTER series not only provides a unique tungsten carbide grade which boasts a superior wear rate compared to other nozzle manufacturers, and better withstands chemical attack due to its unique binder technology, but it does this while being certified in accordance with FDA, EU1935/2004 and GB4806.

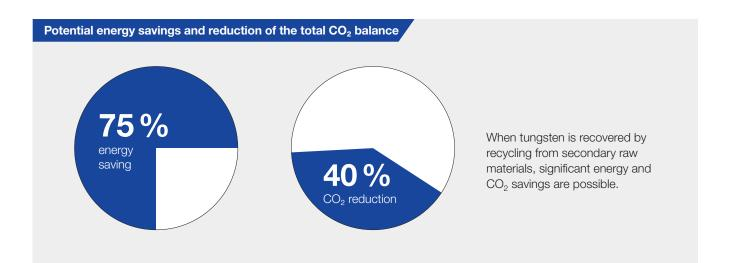
## LECHLER CARBIDE RECYCLING (CARE)



When the tungsten wear parts are finally spent, what happens to them? To date, these parts have simply been discarded. But what if there was a sustainable alternative that reversed the manufacturing process back to the raw material ready for reuse?

The Lechler Carbide Recycling program offers just that – the ability to return your spent tungsten carbide nozzle spares for recycling. This way, you not only reduce your carbon footprint, but also benefit financially. For the quantity returned, you will receive a credit to your account.

Lechler's CaRe program aims to conserve limited primary resources, while reducing the consequences of intensive mining such as the pollution of air, water and soil.



#### Contact your local office

Should you wish to learn more of Lechler's CaRe program, or are interested in adopting the scheme, please don't hesitate to contact your local Lechler representative. Carbide recycling program not available in all regions.

ECHIER

8





The Lechler DryMASTER was specifically designed as a modular series in order to cover different applications with as much interchangeability as possible, guarantee easy maintainability and yet achieve the best atomization results.

The focus is on the swirl chambers and orifice discs. Over 900 combinations are available, among them the one that suits your process perfectly.

Using the very latest technological advances and manufacturing techniques in tungsten carbide production, our DryMASTER series not only leads the market in precision engineering, but also in wear life - maintaining critical performance dimensions for longer. Designed with the food and drug industries in mind, Lechler's DryMASTER series meets EU1935/2004, FDA and GB4806 requirements.

And no matter which version you choose, you can always rely on the following advantages.

#### Your benefits Superior wear life Process-specific materials providing greater resistance to abrasion and chemical attack. Hand tight design with engineered geometry making it easier to clean and service without Rapid maintenance any tooling. Versatility Many build options and accessories to support a wide range of processes. High pressure integrity Tested up to 690 bar (10,000 psi). Compatibility Hassle-free swap out with other nozzle brands. Value for money Competitive pricing for a longer lasting improved product. High availability Most sizes ex stock or from blank, meaning delivery within days.


#### For a safe and healthy production

The Lechler DryMASTER series is EU1935/2004, FDA and GB4806 compliant and has proven its value in co-current, counter current and mixed flow dryers to produce powders such as:

Whey

- Whole milk
- Skim milk
- Protein concentrate
- Infant formula
- Chemicals
- Ceramics
- **Pharmaceuti**cals
- Cosmetics

10




## DryMASTER The new standard for most applications

Thanks to the modular design of Lechler's DryMASTER series, a suitable assembly can be found for almost any application. Every component has been specifically designed for its intended use. Supporting a wide operating range, the DryMASTER series offers end users a higher yield with superior quality longer lasting technology.

#### **Technical data**

- Over 900 orifice disc and swirl chamber combinations
- Flow range: 10-12,000 l/h
- Operating pressure: max. 465 bar at 20 °C (BP 1,000 bar, calculated)
- Operating temperature: max. 250 °C
- Spray angles: 50°-110°
- Droplet size: 30 µm to 220 µm

Additional configurations are available. Please contact the office for operating parameters outside of our published figures. Pressure and temperature charts available to download on our website.







No.	Compo	onent	Material All materials approved by FDA	Order No.	Variable	Description
1	DryMASTER standard body		SS 316L	2DM.B00.1Y.00.00.0		The standard body for most applications
2	O-ring for orifice disc		FDA FKM	095.015.79.12.22.0		Included in seal kit (item 12)
	DryMASTER orifice disc Ø 0.40–5.60 mm					In the order number xxx marks the diameter. It ranges from 0.40 to 5.60 mm in 0.05 mm increments.
3				2DM.xxx.27.00.00.0	XXX	Example: an orifice disc with a diameter of 4.55 mm would be <b>2DM.455.27.00.00.0</b> Other sizes available on request
4	DryMASTER s	wirl chamber	WNC carbide	2DM.SCx.27.00.00.0	x	Swirl chamber size A to J for example, SCD
5	O-ring for DryN	ASTER body	FDA FKM	095.015.79.12.23.0		Included in seal kit (item 12)
6	DryMASTE	R retainer	SS 316L	2DM.R00.1Y.00.00.0		Retainer to keep orifice disc and swirl chamber in position
7	O-ring for DryMA	STER retainer	FDA FKM	095.015.79.10.12.0		Included in seal kit (item 12)
		1/4" BSPT	SS 318LN	2DM.A00.B2.CD		
		3/8" BSPT	SS 318LN	2DM.A00.B2.CF		Swirl chamber size A to J for example, SCD     Included in seal kit (item 12)     Retainer to keep orifice disc and swirl chamber in position     Included in seal kit (item 12)     For spray drying lances with threaded connection     Cone angle from 60° to 110° in 5° steps.     E.g. 06.0 for 60°, 07.5 for 75° and 11 0 for 110°
		1/2" BSPT	SS 318LN	2DM.A00.B2.CH		
	DryMASTER	3/4" BSPT	SS 318LN	2DM.A00.B2.CL		For spray drying lances with
8	threaded adaptor	1/4" NPT	SS 318LN	2DM.A00.B2.BD		threaded connection
		3/8" NPT	SS 318LN	2DM.A00.B2.BF		Image: A standard body for most applications     Included in seal kit (item 12)     In the order number xxx marks the diameter. It ranges from 0.40 to 5.60 mm in 0.05 mm increments.     Example: an orifice disc with a diameter of 4.55 mm would be 2DM.455.27.00.00.0     Other sizes available on request     Swirl chamber size A to J for example, SCD     Included in seal kit (item 12)     Retainer to keep orifice disc and swirl chamber in position     Included in seal kit (item 12)     Retainer to keep orifice disc and swirl chamber in position     Included in seal kit (item 12)     Retainer to keep orifice disc and swirl chamber in position     Included in seal kit (item 12)     Rot spray drying lances with threaded connection     Cone angle from 60° to 110° in 5° steps.     E.g. 06.0 for 60°, 07.5 for 75° and 11.0 for 110°.     Examples:     60°: 2DM.B00.1Y.06.00.0     105°: 2DM.B00.1Y.05.0
	-	1/2" NPT	SS 318LN	2DM.A00.B2.BH	1	
		3/4" NPT	SS 318LN	2DM.A00.B2.BL		
9	9 DryMASTER cone face body		SS 316L	2DM.B00.1Y.xx.x0.0	XX.X	110° in 5° steps. E.g. 06.0 for 60°, 07.5 for 75° and 11.0 for 110°. Examples:
		1/45 001140	00 219LN	0DM 445 D0 W4 44 0		
		1/4" SCH.40	SS 318LN	2DM.A45.B2.W1.44.0	_	
		3/8" SCH.40	SS 318LN	2DM.A45.B2.W3.84.0	_	
10	DryMASTER 45°	1/2" SCH.40 3/4" SCH.40	SS 318LN SS 318LN	2DM.A45.B2.W1.24.0 2DM.A45.B2.W3.44.0	_	Adapter with 45°-angled welding
10	butt weld adaptor			2DM.A45.B2.W3.44.0	_	inlet connection
		1/4" SCH.80 3/8" SCH.80	SS 318LN SS 318LN	2DM.A45.B2.W1.48.0	_	
		1/2" SCH.80	SS 318LN	2DM.A45.B2.W3.88.0	_	
		1/4" SCH.40	SS 318LN	2DM.A00.B2.W1.44.0		
		3/8" SCH.40	SS 318LN	2DM.A00.B2.W3.84.0	_	
	DryMASTER butt weld adaptor 1/4" St 3/8" St	1/2" SCH.40	SS 318LN	2DM.A00.B2.W3.84.0		
<b>11</b>		3/4" SCH.40	SS 318LN	2DM.A00.B2.W3.44.0	_	
		1/4" SCH.80	SS 318LN	2DM.A00.B2.W1.48.0	-	connection
		3/8" SCH.80	SS 318LN	2DM.A00.B2.W3.88.0		
		1/2" SCH.80	SS 318LN	2DM.A00.B2.W1.28.0		
12			FDA FKM and lubricant	02D.MSP.79.00.00.0		of each size (see 2, 5 and 7) and
13	Disassembly tool		Aluminum	02D.M90.40.00.00.0		the swirl chamber as well as the

You can order online at www.lechler.com or through your Lechler sales partner.

## DryMASTER CheckValve Keeps unwanted dripping under control

Dripping nozzles can hinder both process reliability and product quality. The DryMASTER CheckValve ensures that "off" is really "off". Lechler's DryMASTER CheckValve is designed to open at atomizing pressure, and shut off before the loss of atomization. It reliably prevents dripping due to latent line pressures and the resulting clumping in the end product. Furthermore, the check valve ensures that no flushing medium enters the cooling chamber or the fluid bed.

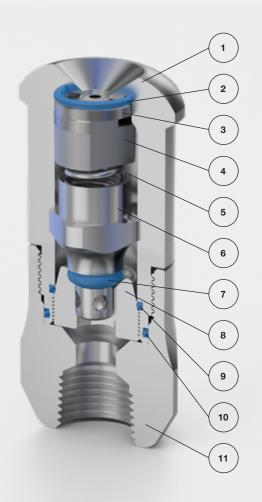
The compact and reliable DryMASTER CheckValve nozzles can be easily screwed into existing spray lances. Thanks to their sophisticated, hygienic design, they require very little maintenance and are very easy to clean.

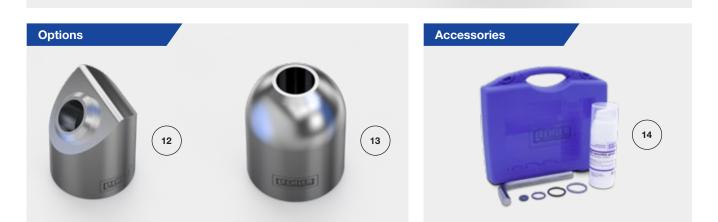
#### **Technical data**

- Over 900 orifice disc and swirl chamber combinations
- Flow range: 10-12,000 l/h
- Operating pressure: max. 465 bar at 20 °C
- (BP 1,000 bar, calculated)
- Operating temperature: max. 250 °C
- Spray angles: 50°–110°
- Droplet size: 30 µm to 220 µm

Additional configurations are available. Please contact the office for operating parameters outside of our published figures. Pressure and temperature charts available to download on our website.







14

No.	Compo	nent	Material All materials approved by FDA	Order No.	Variable	Description
1	DryMASTER Che	ckValve body	SS 316L	2DM.CV0.1Y.00.01.0		
2	O-ring for orifice disc		FDA FKM	095.015.79.12.22.0		Included in seal kit (item 14)
						In the order number xxx marks the diameter. It ranges from 0.40 to 5.60 mm in 0.05 mm increments.
3	,	IASTER orifice disc WNC carbide 2DN   0 0.40-5.60 mm Image: Constraint of the second sec	2DM.xxx.27.00.00.0	XXX	Example: an orifice disc with a di- ameter of 4.55 mm would be <b>2DM.455.27.00.00.0</b> Other sizes available on request	
4	DryMASTER sw	virl chamber	WNC carbide	2DM.SCx.27.00.00.0	×	Swirl chamber size A to J for example, SCD
5	CheckValve	e spring	SS 302	095.013.15.06.90.0		
6	CheckValve s	eat body	SS 316L	2DM.CV0.1Y.00.03.0		
7	O-ring for Chec	kValve seat	FDA FKM	095.015.79.12.51.0		Included in seal kit (item 14)
8	DryMASTER Chec	kValve retainer	SS 316L	2DM.CV0.9E.00.02.0		Threaded retainer to keep internal components positively retained
9	O-ring for Check	Valve retainer	FDA FKM	095.015.79.12.57.0		Included in seal kit (item 14)
10	O-ring for Chec	kValve body	FDA FKM	095.015.79.12.23.0		Included in seal kit (item 14)
		1/4" BSPT	SS 318LN	2DM.A00.B2.CD		
		3/8" BSPT	SS 318LN	2DM.A00.B2.CF		For spray drying lances with threaded connection
	DryMASTER threaded adaptor	1/2" BSPT	SS 318LN	2DM.A00.B2.CH		
11		3/4" BSPT	SS 318LN	2DM.A00.B2.CL		
		1/4" NPT	SS 318LN	2DM.A00.B2.BD		
		3/8" NPT	SS 318LN	2DM.A00.B2.BF		
		1/2" NPT	SS 318LN	2DM.A00.B2.BH		
		3/4" NPT	SS 318LN	2DM.A00.B2.BL		
		1/4" SCH.40	SS 318LN	2DM.A45.B2.W1.44.0		Adapter with 45°-angled welding
		3/8" SCH.40	SS 318LN	2DM.A45.B2.W3.84.0		
		1/2" SCH.40	SS 318LN	2DM.A45.B2.W1.24.0		
12	DryMASTER 45° butt weld adaptor	3/4" SCH.40	SS 318LN	2DM.A45.B2.W3.44.0		
		1/4" SCH.80	SS 318LN	2DM.A45.B2.W1.48.0		
		3/8" SCH.80	SS 318LN	2DM.A45.B2.W3.88.0		Adapter with 45°-angled welding inlet connection
		1/2" SCH.80	SS 318LN	2DM.A45.B2.W1.28.0		
		1/4" SCH.40	SS 318LN	2DM.A00.B2.W1.44.0		
		3/8" SCH.40	SS 318LN	2DM.A00.B2.W3.84.0		
		1/2" SCH.40	SS 318LN	2DM.A00.B2.W1.24.0		
13	DryMASTER butt weld adaptor	3/4" SCH.40	SS 318LN	2DM.A00.B2.W3.44.0		Adapter with butt weld inlet connection
		1/4" SCH.80	SS 318LN	2DM.A00.B2.W1.48.0	_	
		3/8" SCH.80	SS 318LN	2DM.A00.B2.W3.88.0		
		1/2" SCH.80	SS 318LN	2DM.A00.B2.W1.28.0		
14	4 DryMASTER CheckValve seal kit		FDA FKM	02D.MSP.79.00.01.0		Seal kit, including 100 O-rings for orifice disc and body (see 2 and 10), 20 pieces CheckValve seat O-ring (see 7), 20 pieces CheckValve retainer O-ring (see 8), food grade grease and disassembly tool

You can order online at www.lechler.com or through your Lechler sales partner.

# Special products Expand your options

Lechler don't just do spray nozzles. For 100 years we have been supporting our customers with spray headers, spray lances, manifolds, valves and much more. Get in touch with your local office to find out how we can support you with lance repairs, modifications and replacements.



- Operating pressure: max. 465 bar at 20 °C (BP 1,000 bar, calculated)
- Spray angles: 30°–90°

No.	Component	Order No.
	Low Flow swirl chamber size 1	2DM.SC1.27.LF.00.0
	Low Flow swirl chamber size 2	2DM.SC2.27.LF.00.0
1	Low Flow swirl chamber size 3	2DM.SC3.27.LF.00.0
	Low Flow swirl chamber size 4	2DM.SC4.27.LF.00.0
	Low Flow orifice disc size 0.30 mm	2DM.030.27.LF.00.0
	Low Flow orifice disc size 0.35 mm	2DM.035.27.LF.00.0
	Low Flow orifice disc size 0.40 mm	2DM.040.27.LF.00.0
	Low Flow orifice disc size 0.45 mm	2DM.045.27.LF.00.0
	Low Flow orifice disc size 0.50 mm	2DM.050.27.LF.00.0
	Low Flow orifice disc size 0.55 mm	2DM.055.27.LF.00.0
	Low Flow orifice disc size 0.60 mm	2DM.060.27.LF.00.0
2	Low Flow orifice disc size 0.65 mm	2DM.065.27.LF.00.0
	Low Flow orifice disc size 0.70 mm	2DM.070.27.LF.00.0
	Low Flow orifice disc size 0.75 mm	2DM.075.27.LF.00.0
	Low Flow orifice disc size 0.80 mm	2DM.080.27.LF.00.0
	Low Flow orifice disc size 0.85 mm	2DM.085.27.LF.00.0
	Low Flow orifice disc size 0.90 mm	2DM.090.27.LF.00.0
	Low Flow orifice disc size 0.95 mm	2DM.095.27.LF.00.0
	Low Flow orifice disc size 1.00 mm	2DM.100.27.LF.00.0

the orifice disc and swirl chamber, giving the end user


complete flexibility with existing plant and equipment.








The DryMASTER Multi Head Adaptor enables the user to triple throughput while maintaining back pressure and spray profiles. Designed to fit into an 80 mm duct and attach to your standard nozzle fitting on the end of your spray lance, allowing the end user to increase capacity with minimal change to equipment.



- Fits into existing nozzle adaptor
- Designed for 80 mm penetration duct
- Easy to assemble and maintain
- No modification required to existing spray lance

Component	Order No.
DryMASTER Multi Head Adaptor 3 Ports	2DM.AS0.1Y.03.00.0
DryMASTER Multi Head Adaptor 2 Ports	2DM.AS0.1Y.02.00.0
DryMASTER body for Multi Head Adaptor	2DM.BS0.1Y.00.00.0





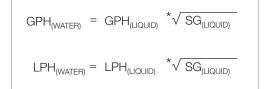
The characteristics of a spray jet depend on various parameters. In the following, we have compiled a brief overview of the most important ones. If you need support in planning or adapting spray processes, please do not hesitate to contact us. We are always at your side.

#### Flow rate and liquid pressure

GPH <sub>1</sub> GPH <sub>2</sub>	=	$\frac{\sqrt{\text{PSI}_1}}{\sqrt{\text{PSI}_2}}$
LPH <sub>1</sub> LPH <sub>2</sub>	=	$\frac{\sqrt{BAR_1}}{\sqrt{BAR_2}}$

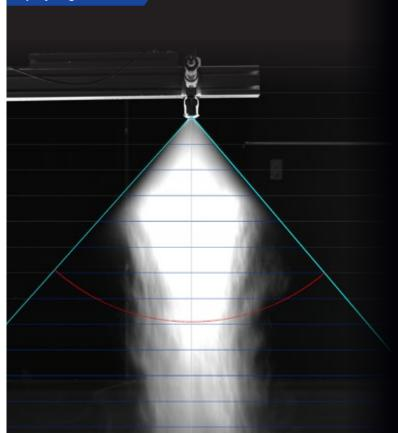
The operating pressure of a nozzle determines the flow rate. The formulas show the dependencies of the two variables.

#### Specific gravity



The flow rate is directly related to the specific gravity of a liquid. The equivalent flow rate for water relative to a given specific gravity is calculated as shown in the formulas on the left.

#### Spray angle



In practice, the effective spray angle deviates from the nominal spray angle of a nozzle. Gravity causes it to become smaller with increasing distance from the nozzle opening. In addition, the medium's viscosity also affects the spray angle. Highly viscous substances form smaller angles, whereas thinner substances form larger angles.

Depending on the operating pressure, air and friction losses, as well as ballistic influences, the affect on the jet pattern and the size of the impinged area will vary. If atomization is performed under counterpressure, the volume flow depends on the differential pressure. Maximum and minimum pressures depend on the required jet quality.

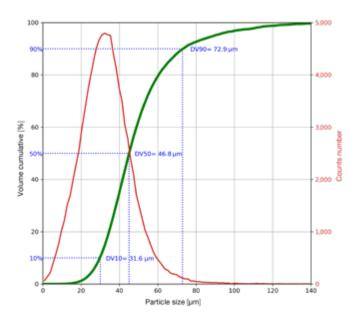
#### **Droplet size**

One of the controlling specifications of a nozzle operating within a spray dryer is the droplet size. While the wet droplet size being projected from the nozzle doesn't directly correlate to the dried particle size being produced by the dryer, it is used to suggest a nozzle build in accordance with the powder specification.

The droplet size that a spray nozzle produces is often quoted as "Sauter Mean Diameter" (SMD,  $d_{32}$ ). Simplified this expresses an average droplet size from the spray sample. SMD,  $d_{32}$  gives the diameter of a droplet whose ratio of volume to surface area is equal to that of the complete sample and can be expressed as:

SMD, 
$$d_{32} = (\Sigma n_i d_i^3) / (\Sigma n_i d_i^2) = (D_{30})^3 / (D_{20})^2$$

#### Yield



Understanding the droplets from a spray drying nozzle can help unlock the key to understanding how to maximize the production yield. Although the Sauter Mean Diameter can explain the average droplet size within a spray sample, it does not explain the size of the very smallest and very largest droplets. It is these droplets that produce unwanted "fines" and hinder dryer efficiencies. While  $D_{min}$  and  $D_{max}$  values explain the minimum and maximum drop size by volume (or mass) present in the spray sample, the Relative Span Factor (RSF) can indicate the uniformity (width) of the droplet size distribution. This can be defined as;

$$RSF = \frac{D_{V0.9} - D_{V0.1}}{D_{V0.5}}$$

#### **Contact your local office**

All droplet size values are derived from the properties of water and are used in order to suggest a nozzle build. To enquire further, please contact your local Lechler sales representative.



## WANT IT ALL? AT ONCE? WELCOME TO YOUR ONE STOP SHOP

At Lechler, we do not consider ourselves just a nozzle manufacturer, but rather a solution provider for all atomization tasks. We provide you with comprehensive support, from the planning of new processes and the improvement of spray technology used in existing spray drying systems, to maintenance issues and training.

#### Flow simulation as a service

In spray drying, everything depends on having the right droplet size in the right place at the right time. But how can this be achieved? We have been continuously optimizing this for over 140 years. In the beginning, we relied on trial and error. Today we use state of the art simulation methods such as CFD. Our high-performance clusters with a computing power of around 8,500 GFlops not only enable the development of customized nozzles, but also the optimization of existing spray drying processes. We simulate nozzle applications and processes individually for your environment and your requirements.



#### **Contact your local office**

For detailed information about our range of services, please contact your local Lechler sales representative.

## **DryMASTER Everything for spray drying plants** 2DM With Lechler as your partner, you are best prepared for all eventualities. We support you from the planning of new plants and the operation of existing **RinseClean** spray drying systems to all modernization issues. In short: Lechler is your one stop shop for every-• Powder ducts thing related to spray drying. Can't quite find what • Fluid bed you need? Contact your local representative about a customized solution! Spinner 2 • Powder ducts Full cone nozzle Bagfilter house • Spray drying tower PopUp Whirly PopUp Clean Powder ducts • Fluid bed Bagfilter house 5P7 5P5 XactClean HP 2 XactClean HP+ • Fluid bed MeshClean IntenseClean Hygienic IntenseClean • Spray drying tower



#### Assembly procedure in ten steps


The assembly of a spray drying nozzle is done in a few simple steps. All parts can be easily placed together without the need for special tools.



Gather all components to make the assembly. Note there are three different sizes of O-ring.



Place the smallest O-ring inside the nozzle body at the very bottom.



Place the orifice disc, plain bore facing downwards, on top of the O-ring.



Place the swirl chamber, swirl profile facing downwards, on top of the orifice disc.



Assemble middle sized O-ring onto the retainer and apply a "dot" of grease to the circumference.



Insert the retainer disc into the body ensuring the raised profile sits on the back of the swirl chamber.



Now assemble the largest O-ring onto the nozzle body.



Apply a "dot" of grease to the circumference of the seal.



Insert (screw) the nozzle body into the nozzle adaptor - this can already be mounted on the spray lance.



Hand tight only, screw down the nozzle body until it bottoms in the adaptor. There should be a "paper" thin visible gap between the adaptor and underside of the body.

#### Check out our YouTube channel





On our YouTube channel you will find illustrative videos on the assembly and maintenance of Lechler's DryMASTER nozzles plus much more!









In the end it's all about quality and availability. We help you to achieve continuous high yields.

#### **Training and service**

If requested, we will be happy to train your personnel in the use of Lechler nozzles and accessories, and provide tips on how to avoid unplanned downtime. We will show you what to look for in carbide components, what wear symptoms can occur, and when a replacement is recommended.

#### Modernization and revamping

Quality assurance. Cost control. Energy efficiency. No industry can ignore these three keywords. By coordinating upstream and downstream processes in spray drying, there can be considerable potential for optimization. We would be pleased to advise you on the possibilities in your plant. Just get in touch with us.

#### CFD

In order to achieve optimum particle sizes and powder qualities, droplet sizes and distributions must be precisely matched to the respective conditions. With our own test laboratory, we can ensure that everything fits perfectly - from spray characteristics and angle, droplet distribution and coverage, to impact and wear. Our validated computational fluid dynamics (CFD) models, allow the simulation of gas flows, droplet and particle trances, heat and mass transfer like evaporation, temperature profiles and a lot more!



#### ENGINEERING YOUR SPRAY SOLUTION



#### Lechler GmbH · Precision Nozzles · Nozzle Systems Ulmer Strasse 128 · 72555 Metzingen, Germany · Phone +49 7123 962-0 · info@lechler.de · www.lechler.com

ASEAN: Lechler Spray Technology Sdn. Bhd. + 22, Jln. Astaka 4B/KU2 • Bdr. Bukit Raja • 41050 Klang • Malaysia • Phone +603 3359 1118 • info@lechler.com.my Belgium: Lechler S.A./N.V. • Avenue Newton 4 • 1300 Wavre • Phone +32 10 225022 • info@lechler.be China: Lechler Nozzle Systems (Changzhou) Co., Ltd. • No.99 Decheng Rd, Jintan, Changzhou, JS 213200, P.R.C • Phone +86 400-004-1879 • info@lechler.com.cn Finland: Lechler Oy • Ansatie 6 a C 3 krs • 01740 Vantaa • Phone +358 207 856880 • info@lechler.fi France: Lechler France SAS • Parc de la Haute Maison • 6, Allée Képler, Bâtiment C2 • 77420 Champs-sur-Marne • Phone +33 1 49882600 • info@lechler.fr Great Britain: Lechler Ltd. • 1 Fell Street, Newhall • Sheffield, S9 2TP • Phone +44 114 2492020 • info@lechler.com India: Lechler (India) Pvt. Ltd. • Plot B-2 • Main Road • Wagle Industrial Estate Thane • 400604 Maharashtra • Phone +91 22 40634444 • lechler@lechlerindia.com Italy: Lechler Spray Technology S.r.I. • Via Don Dossetti, 2 • 20074 Carpiano (Mi) • Phone +39 02 98859027 • info@lechleritalia.com Spain: Lechler, S.A. • C / Isla de Hierro, 7 – Oficina 1.3 • 28703 San Sebastián de los Reyes (Madrid) • Phone +34 91 6586346 • info@lechler.es Sweden: Lechler AB • Hävertgatan 29 • 254 42 Helsingborg • Phone +46 18 167030 • info@lechler.se USA: Lechler Inc. • 445 Kautz Road • St. Charles, IL 60174 • Phone +1 630 3776611 • info@lechler.se

