**ENGINEERING** YOUR SPRAY SOLUTION





GENERAL INDUSTRY

# **LECHLER AIR NOZZLES – QUIETLY EFFICIENT**

Lechler is a world leader in nozzle technology. For over 140 years, we have pioneered numerous groundbreaking developments in the field of nozzle technology. Comprehensive nozzle engineering know-how is combined with a deep understanding of application-specific requirements to create products that offer outstanding performance and reliability.



# Leading nozzle technology for compressed air

In many industrial and craft fields, compressed air is an essential aid for drying, cooling, cleaning, transporting, loosening, mixing as well as a host of other tasks. At the same time, the use of compressed air also creates costs and high noise emissions. The critical factor here is the type of nozzle used.

### Industries

- Metalworking industry
- Food industry
- Packaging industry
- Electronics industry
- Semiconductor industry
- Plastics industry
- Printing/coating/painting, etc.

# Your competent partner – worldwide

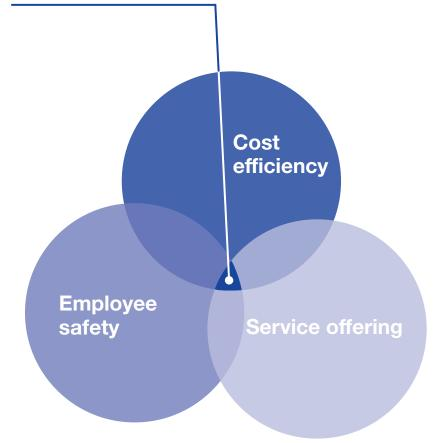
With subsidiaries in Hungary, the USA, England, India, China, France, Belgium, Sweden, Finland, Spain and Italy as well as qualified agents in over 40 countries, Lechler is represented all over the globe. We will help you solve your compressed air tasks – wherever you are in the world.

### Your advantages

- Reduced noise level
  Lower operating air pressure with same blowing force
- Lower air consumption
- Improved blowing efficiency
- over larger distances
  - Lower operating costs



# THREE ADVANTAGES FOR YOU



### **Cost efficiency**

Lechler nozzles make it possible to reduce compressed air consumption by up to 45 %, in comparison with open pipes. Furthermore, increasing energy costs and the growing range of applications for compressed air become more evident for the impressive potential savings possible in this area. This is a competitive benefit that has a direct positive impact for your business.

### **Employee safety**

The unique design of our nozzles allows the noise level to be verifiably reduced by up to 25 % in comparison with conventional solutions. This also reduces noise-related stress for your employees. Since concentration falls as a result of increased stress, use of low-noise nozzles has a positive effect on production quality.

### Service offering

A perfect solution must be optimally tailored to the exact requirements. We will therefore gladly advise you in person about the use of compressed air nozzles and introduce you to new possibilities. Contact us and let us define the best possible solution together for improved quality and optimized process reliability.

CONTENT	Page
Applications	4-5
Planning aids	6-11
Flat jet nozzles	
Series 600.130.S2/56	12
Series 600.332.56	14
Series 600.484.56	16
Series 600.130.1Y	18
Series 600.283.42	20
Series 600.606.42	22
Series 600.493.1Y	24
Series 600.562.1Y	26
Series 600.382.35	28
Series 600.383.35	30
Series 600.386.35	32
Series 600.385.35	34
Series 679	36
Series 686	38
Round jet nozzles	
Series 600.326.5K	40
Series 600.326.3W	42
Series 600.388.30	44
Series 600.625.1Y	46
Series 600.387.35	48
Series 544	50
Special nozzles	
Series 540/541	52
Accessories	
Ball joints/Nipple	54
Eyelet clamps	
Double nipples Nuts	55

# LECHLER AIR NOZZLES HAVE PROVEN THEMSELVES IN MANY AREAS OF INDUSTRY

### **Cleaning/blowing off**

Lechler Whisperblast<sup>®</sup> nozzles are preferred over conventional air nozzles due to their low noise levels. The nozzles are very frequently used for blowing off debris. Both permanently installed solutions or a connection to a compressed air gun are possible.



### Cooling

In addition to cooling by water, surfaces can also be cooled by air and other gases. The noise level can be reduced even further by means of multi-channel air nozzles. The width of the multi-channel nozzles means that air can be supplied more uniformly to the surface when the nozzles are correspondingly positioned, e.g. for cooling components after ultrasonic welding.



### Drying

Whisperblast<sup>®</sup> nozzles remove unnecessary liquid drops, e.g. from bottle necks, so that the attached marking can be applied optimally.




LUULUUU

**(1111)** 4

### Selecting/sorting

Air nozzles can also be used for selecting and sorting applications by operation with short pulses. The picture shows an example from the food industry. Here, bakery buns that do not pass requirements are being rejected.



### lonizing

Air nozzles are used in the semiconductor industry to supply ionized air to the manufacturing process. This prevents the buildup of static electricity.



### Air curtain

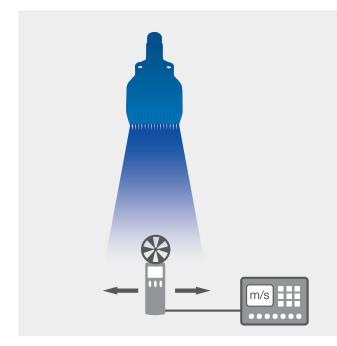
If Whisperblast<sup>®</sup> nozzles are arranged closely together, it is possible to create a closed air curtain. The illustrated test with water clearly shows gap-free swirling at the surface. In short, this means that dust and other fine particles can be kept away from a certain area.



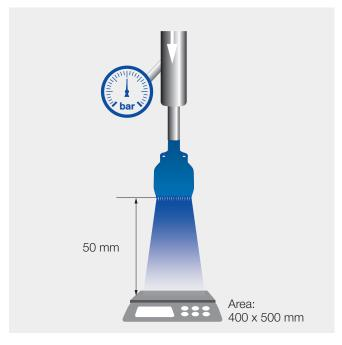
These are just a few of the possible applications. If your specific application is not listed, please contact us. We will gladly advise you.

# MODERN NOZZLE TECHNOLOGY FOR GREATER EFFICIENCY AND LESS NOISE

### Jet pattern measurement



### **Blowing force**



# Larger measurable jet pattern

For the jet pattern measurement, the nozzles are clamped in a fixture specially designed for this purpose. An anemometer (windmeter) moves through the air jet at right angles to the jet direction at previously defined distances and at different pressures. The wind speeds measured here define the jet (as specified on the product pages). An air speed of 2.5 m/s was defined as the limit value on the basis of experience and flow calculations (CFD).

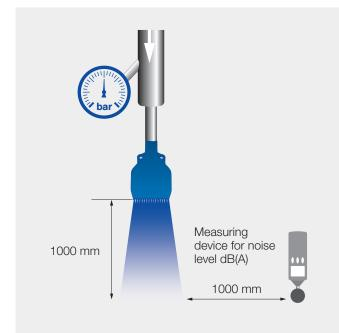
The compact design and unique form of our air nozzles allow for extremely high speeds in the near range as well as larger throw distances.

### Higher measurable blowing force


In practice, the available blowing force is critical. Our measurements show that Lechler multi-channel nozzles achieve a high blowing force even at large distances. Thanks to this benefit, our nozzle technology opens up new applications for use with compressed air. Compared with conventional solutions, the competitive advantage that can be realized with Lechler nozzles is evident again.



### **Noise level**



### **Air consumption**



# Less measurable noise

Conventional air nozzles simply blow air through a hole. The resulting turbulence generates unpleasant, loud hissing noises. Such noises can trigger stress reactions among employees even at relatively low sound pressure levels, thereby impairing both concentration and performance. Regulations such as those on determination of occupational noise exposure (DIN EN ISO 9612) are designed to protect employees. Testing of our compressed air nozzles in accordance with this standard is one reason why the German Employers' Liability Insurance Assocations recommend Lechler air nozzles as a valuable aid to combat noise.

# Lower measurable air consumption

The generation of compressed air requires energy. Since the energy costs account for an increasingly large share of the overall costs of manufacturing a product, considerable savings can be achieved through the right nozzle selection. Nozzles from Lechler are designed so that they need less compressed air than conventional nozzles, without the need to compromise on performance. As a result, our products help to make production processes more efficient and more environmentally friendly.

7 EtHER

# WHAT YOU SHOULD KEEP IN MIND WHEN PLANNING

- The difference between standard volume flow and operating volume flow
- ② Difference between blowers and compressors
- ③ Jet pattern of air nozzles
- ④ Innovative nozzle design
- (5) Materials and connections
- **6** Gases
- ⑦ Operating medium steam
- (8) Cost savings and noise reduction in comparison to an open pipe

### The difference between standard volume flow and operating volume flow

The term "standard volume flow" refers to a unit quantity of a gas based on a standard reference. These standard conditions are used in nozzle technology, process engineering and other areas to compare gases on the basis of quantity information. If reference is made to standard volume flows in relation to nozzle technology, Lechler always bases its values on DIN EN ISO 1343. DIN EN ISO 1343 is a standard that is commonly used in

pneumatics. This standard specifies a unit of measure, the so-called standard volume, to describe a quantity of gas on the basis of reference conditions (pressure and temperature).

The standard conditions for pressure and temperature are as follows:

**Absolute pressure:** p<sub>n</sub> = 101325 Pa // [1,01325 bar(a)] **Temperature:** T<sub>n</sub> = 273,15 K // [0 °C]

In contrast, the term "operating volume flow" describes the volume of the corresponding gas under the actual operating/application conditions. Since these normally differ from the standard conditions, pressure and temperature must always be clearly defined. If an operating volume is delivered in a certain time, this results in the operating volume flow.

In order to avoid mistakes or misunderstandings, mass flows are used in practice and for calculation since the mass of a substance is independent of pressure and temperature.

Figure 1 shows the relationship between standard and operating volume flows at different pressures with constant temperature. Since the influence of temperature on the volume of a substance is comparatively small, this diagram can be used for approximate determination of the respective volume.

The following formula can be used for exact calculation:

 $\dot{\mathbf{V}}_{\text{Operating}} = \frac{\mathbf{T}}{\mathbf{p}} \mathbf{x} \mathbf{0},00371 \mathbf{x} \dot{\mathbf{V}}_{\text{Standard}}$ 

- **p**: Absolute pressure (atmosphere + system pressure = 1,013 bar +  $p_s$ )
- T: Absolute temperature (273,15 K + T<sub>Medium</sub>)



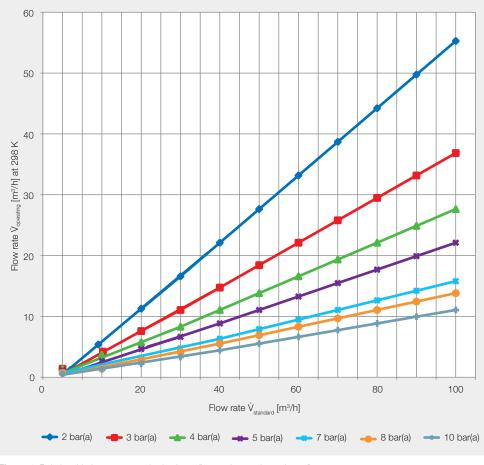


Figure 1: Relationship between standard volume flow and operating volume flow

### ② Difference between blowers and compressors

If the term BLOWER is used in fan technology, this normally describes equipment that delivers large gas quantities at low pressures. In contrast, a COMPRESSOR delivers low volume flows at high pressures.

Blowers are often used to make extraction and ventilation processes more efficient, e.g. to guarantee the supply of oxygen in combustion processes. In contrast, compressors are frequently used in everyday life. Whether it is inflating car tires or blowing off metal chips on a drill, compressors are used in a host of applications.

Lechler air nozzles make it possible to perform many different blowing-off and cleaning operations easily, efficiently and with low noise.

### ③ Jet pattern of air nozzles

Air nozzles are used for concentrated, targeted delivery of air or other gases. The nozzles used are normally flat jet or round jet nozzles. Air is also discharged at a specific angle. However, this is not comparable with that of liquids. Air expands when it is discharged from the nozzle orifice, which leads to expansion of the jet. The spray angle is normally approx. 20°.



Spray angle approx. 20°

Figure 2: Jet expansion of an air nozzle

# ④ Innovative nozzle design

With conventional air nozzles, air is simply blown through a hole. The produced turbulence creates loud hissing noises. With our specially designed multi-channel air nozzles, we are able to focus and reduce this turbulence. The specially shaped orifices guide the supplied air uniformly into arranged air channels to ensure optimum flow behavior. This produces a uniform, aligned and powerful air stream. The decrease in turbulence results in lower noise emissions and also measurably reduces air consumption.

# **5** Materials and connections

Our standard materials for metal nozzles are brass and stainless steels: 303 SS, 316L SS or 316Ti SS.

Standard nozzles made of plastic are usually made from PP, PVDF or POM.

It is also important to choose the optimum material for seals. Viton, PTFE, EPDM or EWP are used, depending on the application.

Nozzles are manufactured primarily with threads according to ISO 228, DIN EN 10226 and NPT. A distinction is also made between sealing and non-sealing threads. In the case of non-sealing threads, PTFE tape or thread paste is used for sealing. Lechler nozzles meet many different requirements of international organizations – including food grade compatibility and occupational safety.



#### The FDA, the U.S. Food & Drug Administration, is a federal agency

which overseas those two industries. Materials used in making Lechler products are compliant with the requirements of FDA regulation 21 CFR for use in food applications.



#### The regulation (EC) No. 1935/ 2004 of the European Parli-

ament regulates general safety requirements to all food and beverage

to all food and beverage contact materials.

Within this regulation, it is additionally stipulated that plastics must comply with (EU) 10/2011.

**OSHA**\* The Occupational Safety and Health Administration (OSHA) is a US federal authority for prevention of accidents at work.

The respective logo on the product pages indicates which requirements are met.

## WHAT YOU SHOULD KEEP IN MIND WHEN PLANNING

### **6** Gases

The output of gases (e.g. air) is fundamentally different to the output of liquids. Gases are compressible fluids, whereas liquids are considered as incompressible fluids.

Gases can be supplied with practically all nozzles that can also be used for atomizing liquids. However, due to the compressibility and lower density of gases, gas jets cannot be formed in the same way as with liquids. Gases tend to generate a significantly increased noise level under certain conditions (pressure and nozzle design). The development of multichannel nozzles with specially shaped nozzle orifices makes it possible to considerably reduce the turbulence in the nozzle that causes noise. In addition, this nozzle design increases blowing force while at the same time reducing air consumption.

The speeds of gases can be very high under certain conditions. If a specific pressure difference is applied to a nozzle, speeds of approx. 320 m/s can often occur in the smallest cross section. This speed can even increase shortly after the gas leaves the nozzle. The illustration below shows the speed characteristic in a flow simulation.

### ⑦ Operating medium steam

In general, steam must be considered as a gas. But in certain cases, it must be treated differently to e.g. air, especially with regards to flow characteristics. Since water is actually liquid under normal conditions, it changes its state of aggregation only subject to certain prerequisites; this means that the flow and thermodynamic properties of steam differ from those of gases. For example, the throughput of steam is always specified as a mass flow in practice. In contrast, gas throughputs are often specified as volume flows. However, one of the most

important properties of steam is its density, i.e. maintenance of its gaseous state. If steam is pressurized, it can quickly lose its gaseous state at a given temperature and change to liquid state. This can already take place at moderate pressures and temperatures.

Particular attention must be paid to this and other physical-chemical properties if it is desired to use steam as a medium for nozzles.

### ⑧ Cost savings and noise reduction in comparison to an open pipe


The use of compressed air has long been standard in companies. Whether for blowing off debris, sorting out defective parts or simply for drying products after washing. Companies frequently use simple pipes for this purpose. These are often purchased inexpensively and then individually shaped and aligned for the specific application.

However, this seemingly inexpensive solution is usually very uneconomical in the long run. Thanks to their individual design, the air consumption and noise level of Lechler air nozzles are significantly lower than for comparable open pipes with equivalent bore diameter. The use of Lechler air nozzles is not only a cost savings but it also protects the health and safety of your employees.

#### Incompressible



Compressible



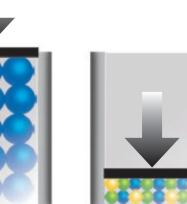


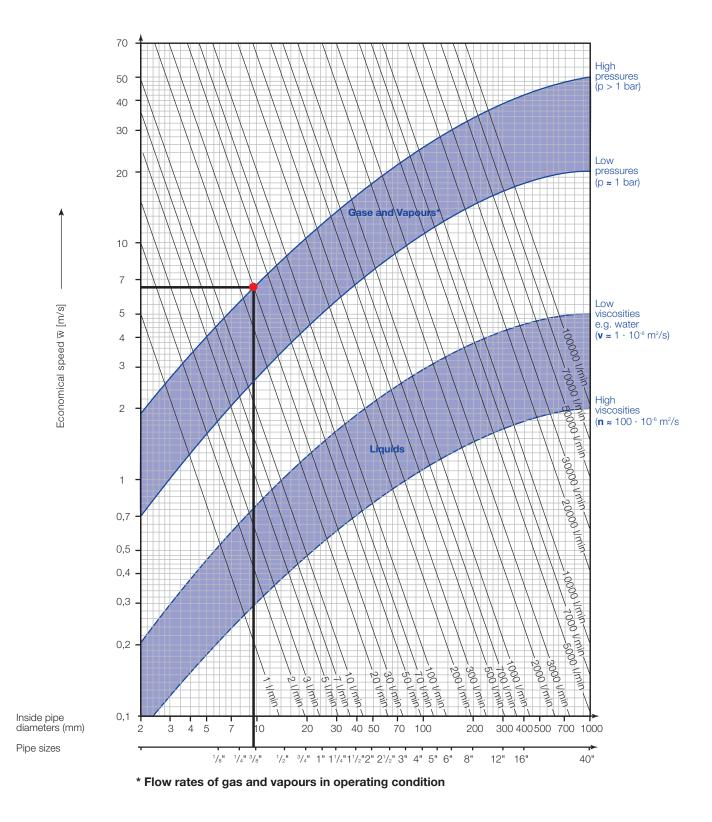
Figure 3: Compressibility behavior: Left water / right air

Figure 4: Representation of the speed curve of outflowing air

igure 3: Compressibility b



### **DETERMINATION OF PIPE DIAMETERS**



Example: You want to deliver 30 I air per minute at a pressure > 1 bar. You must therefore find the intersection point of the corresponding pressure curve and volume flow line in the above diagram. You can read off the correct pipe internal diameter or pipe size and the economically efficient speed at the coordinates of this point.

LECHLER 11

# Multi-channel flat jet nozzles for air Whisperblast<sup>®</sup>, plastic versions Series 600.130.S2/56

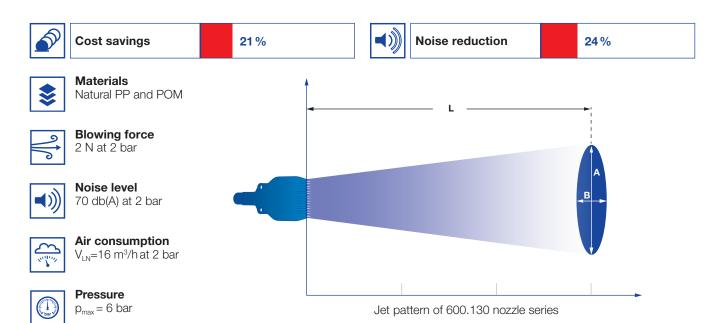


### Series 600.130.S2/56

The multi-channel flat jet nozzles of the 600.130 series generate a continuous powerful air stream. The noise level and air consumption remain low even at higher air pressures. Since the nozzles are made completely of POM or natural PP, they are also suitable for applications in the food industry or electroplating sector.



\* Complies with OSHA requirements on noise level



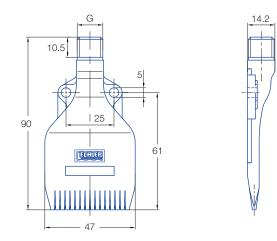



# x. temperature

IVIAX.	emperatur
PP nat	ture: 60 °C
POM:	50 °C

Pressure:	1 bar	3 bar	5 bar			
Distance L [mm]:	600	900	900			
Jet dimensions at L						
A [mm]:	140	240	260			
B [mm]:	130	185	220			

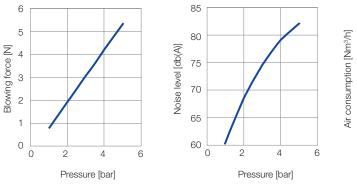


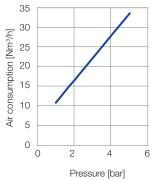




600.130.56.01 with accessories \*01 = 1.0711 / 17 = 316Ti SS / 30 = Brass

### **Technical data**





Ordering no.							
	Mat	. no.	Code				
Туре	Natural PP &	56 WOd	1/4 BSPP	1/4 NPT			
600.130	0	0	AC	BC			
600.130 with cover strip	-	0	02	-			
<b>600.130</b> with cover strip, Hose barb (D = 8 mm) and Extension tube (L = 85 mm)	-	0	01	-			

Example	Туре	+	Mat. no.	+	Code	=	Ordering no.
of ordering:	600.130.	+	56	+	AC	=	600.130.56.AC

Note: The cover strip allows to customize the jet width by closing individual holes.

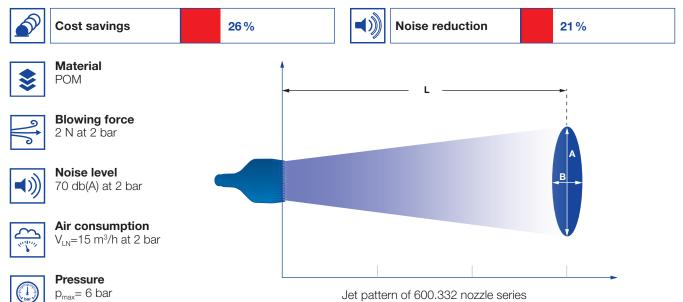
# Multi-channel flat jet nozzles for air Whisperblast<sup>®</sup>, plastic versions Series 600.332.56



Extremely

### Series 600.332.56

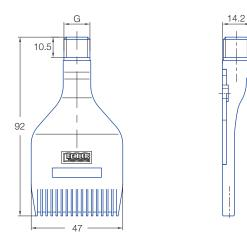
The multi-channel flat jet nozzles of the 600.332 series generate a continuous powerful air jet. The noise level and air consumption remain low even at higher air pressures. The projecting tips at the nozzle outlet prevent air penetration into human skin. These nozzles comply with the OSHA standards.

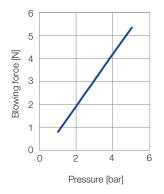


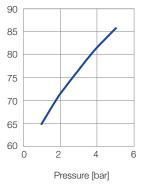


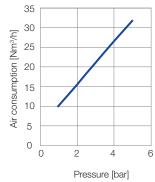


Pressure:	1 bar	3 bar	5 bar				
Distance L [mm]:	625	900	900				
Jet dimensions at L							
A [mm]:	125	200	230				
B [mm]:	125	200	230				









Ordering no.								
	Mat. no.	Gode						
Туре	56 WOd	1/4 BSPP	1/4 NPT					
600.332	0	AC	BC					

Example	Туре	+	Mat. no.	+	Code	=	Ordering no.
of ordering:	600.332.	+	56	+	AC	=	600.332.56.AC


Noise level [db(A)]

# Multi-channel flat jet nozzles for air Whisperblast<sup>®</sup>, plastic versions Series 600.484.56

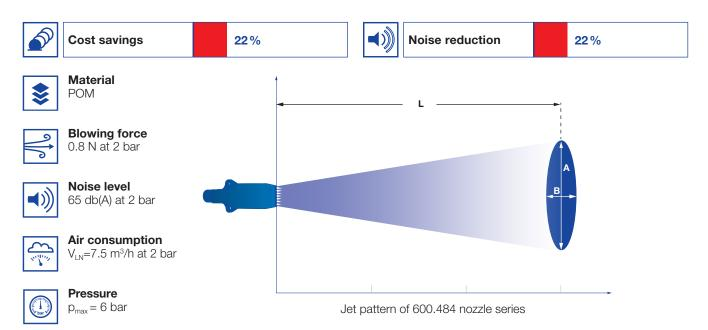
Extremely silent!

### Series 600.484.56

The multi-channel flat jet nozzles of the 600.484 series generate a compact, powerful air jet. Thanks to its narrow design, this nozzle out performs with its low air consumption and low noise level. Since they are made completely of POM, these nozzles are also suitable for applications in the food industry.



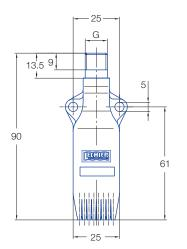
\* Complies with OSHA requirements on noise level

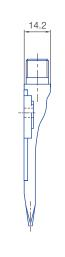


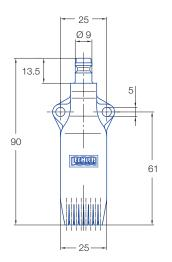


Pressure:	1 bar	3 bar	5 bar				
Distance L [mm]:	350	600	850				
Jet dimensions at L							
A [mm]:	110	170	220				
B [mm]:	80	120	170				

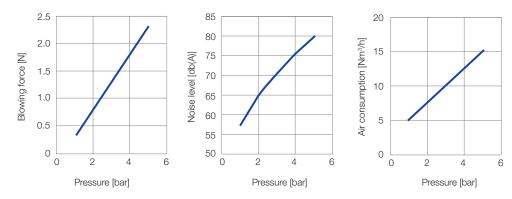
### **[[[::::**] 16











Ordering no.						
	Mat. no.	Code				
	56					
Туре						
	POM	1/4 BSPP	1/4 NPT	M12 x 1.25	Quick connect coupling NW 5	
600.484	0	AC	BC	HG	00	


Example	Туре	+	Mat. no.	+	Code	=	Ordering no.
of ordering:	600.484.	+	56	+	AC	=	600.484.56.AC

# Multi-channel flat jet nozzles for air Whisperblast<sup>®</sup>, metalic versions Series 600.130.1Y

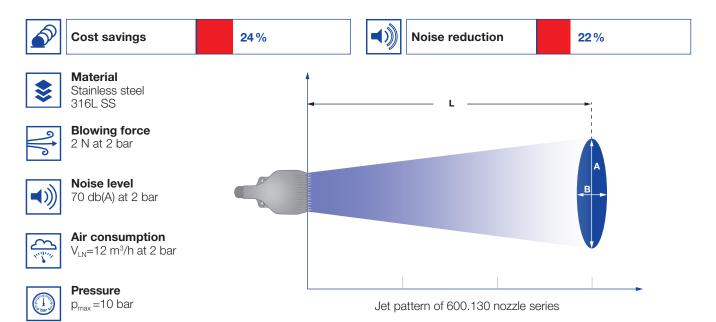
Extremely silent!

### Series 600.130.1Y

The multi-channel flat jet nozzles of the 600.130 series generate a planar, powerful air jet. The noise level and air consumption remain low even at higher air pressures. In the stainless steel version (316L SS), these nozzles can therefore be used in applications with the highest loads.



\* Complies with OSHA requirements on noise level



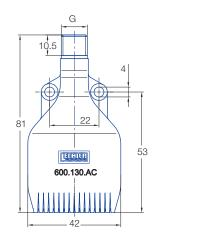


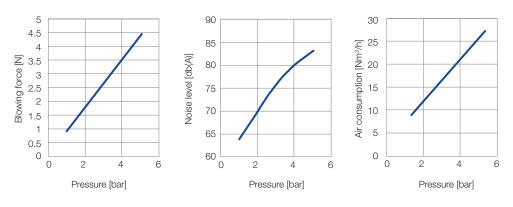
Max. temperature

550 °C

Pressure:	1 bar	3 bar	5 bar				
Distance L [mm]:	300	425	600				
Jet dimensions at L							
A [mm]:	100	140	170				
B [mm]:	55	80	110				







13


Ordering no.						
	Mat. no.	Code				
Туре	Stainless steel 316L SS	1/4 BSPP	1/4 NPT			
600.130	0	AC	BC			

Example	Туре	+	Mat. no.	+	Code	=	Ordering no.
of ordering:	600.130.	+	1Y	+	AC	=	600.130.1Y.AC

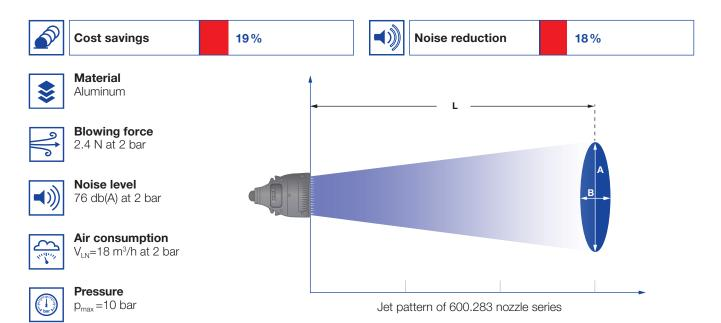
# Multi-channel flat jet nozzles for air Whisperblast<sup>®</sup>, metalic versions Series 600.283.42

### Series 600.283.42

The multi-channel flat jet nozzles of the 600.283 series are made of aluminum and are capable of withstanding significantly higher thermal and mechanical loads than comparable air nozzles made of plastic. In addition, the blowing force also increases at higher air pressures, making this series suitable for very demanding applications.



\* Complies with OSHA requirements on noise level

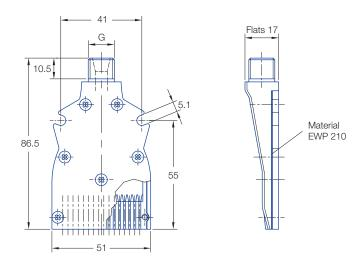


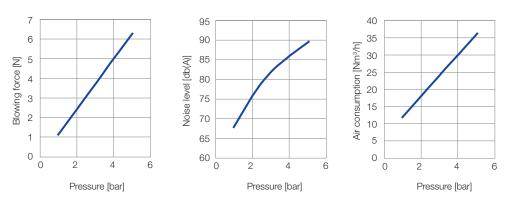


Max. temperature	Pressure:	1 bar		
200 0	Distance L [mm]:	750		
		J		

Pressure:	1 bar	3 bar	5 bar				
Distance L [mm]:	750	900	900				
Jet dimensions at L							
A [mm]:	170	210	240				
B [mm]:	150	180	210				








Ordering no.						
	Mat. no.	Co	ode			
Туре	Aluminum 5	1/4 BSPP	1/4 NPT			
600.283	0	AC	BC			

Example	Туре	+	Mat. no.	+	Code	=	Ordering no.
of ordering:	600.283.	+	42	+	AC	=	600.283.42.AC

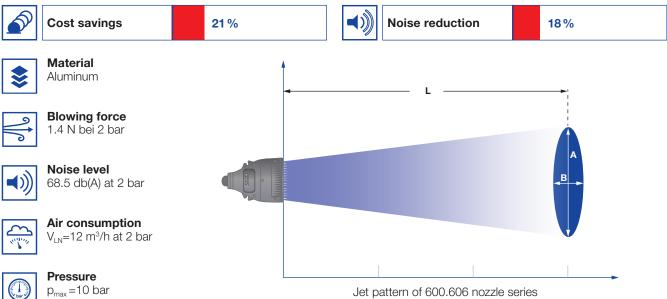
# Multi-channel flat jet nozzles for air Whisperblast<sup>®</sup>, metalic versions Series 600.606.42



The multi-channel flat jet nozzles of the 600.606 series are made of aluminum and are capable of withstanding significantly higher thermal and mechanical loads than comparable air nozzles made of plastic. In addition, the blowing force also increases at higher air pressures, making this series suitable for demanding applications.



\* Complies with OSHA requirements on noise level





 $p_{max}$ =10 bar

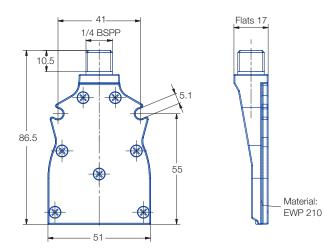
200 °C

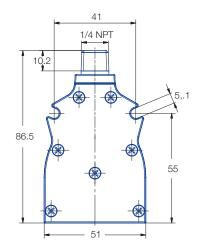
Max. temperature

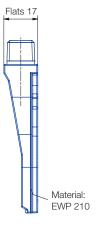


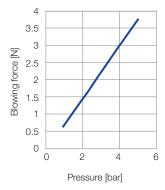
Pressure:	1 bar	3 bar	5 bar				
Distance L [mm]:	625	925					
Jet dimensions at L							
A [mm]:	145	210	210				
B [mm]:	125	185	225				

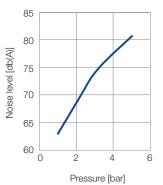


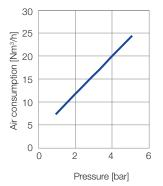












Ordering no.						
	Mat. no.	Code				
Туре	42 Munimuk	1/4 BSPP				
600.606	0	AC				


Example	Туре	+	Mat. no.	+	Code	=	Ordering no.
of ordering:	600.606.	+	42	+	AC	=	600.606.42.AC

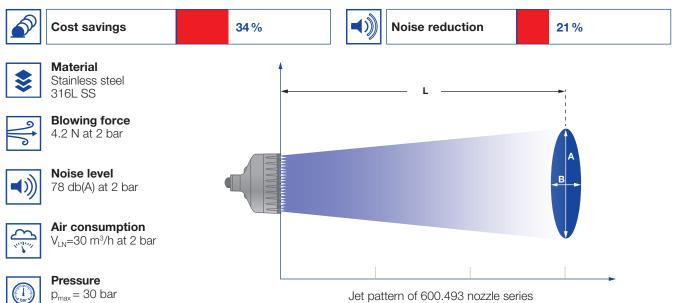
# Multi-channel flat jet nozzles for air Whisperblast<sup>®</sup>, metalic versions Series 600.493.1Y



### Series 600.493.1Y

The multi-channel flat jet nozzles of the 600.493 series generate an extremely wide, powerful air jet. Since this nozzle is made completely of stainless steel (316L SS), it meets even the highest thermal requirements. The projecting tips at the nozzle outlet prevent air penetration into human skin. These nozzles comply with the OSHA standards.





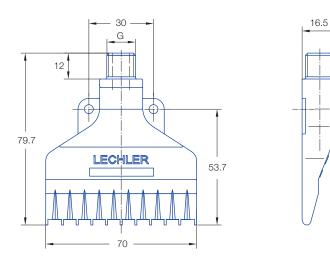
Jet pattern of 600.493 nozzle series

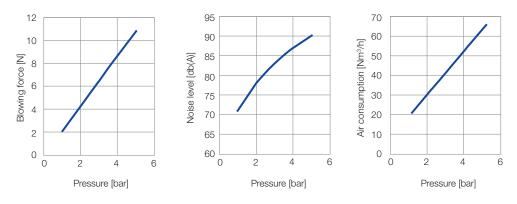


ire	Pressure:	1 bar	3 bar	5 bar		
	Distance L [mm]:	900	900	900		
		Jet dimens	ions at L			
	A [mm]:	210	240	270		
	B [mm]:	210	210	280		

Max. temperatur 550 °C







Ordering no.						
		Cc	ide			
	no.					
	1Y					
Туре	Stainless steel 316L SS	1/4 BSPP	1/4 NPT			
600.493	0	AC	BC			


Example	Туре	+	Mat. no.	+	Code	=	Ordering no.
of ordering:	600.493.	+	1Y	+	AC	=	600.493.1Y.AC

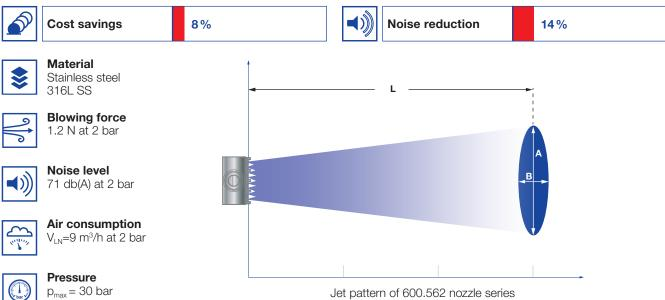
# Multi-channel flat jet nozzles for air Whisperblast<sup>®</sup>, metalic versions Series 600.562.1Y

### Series 600.562.1Y

The multi-channel flat jet nozzles of the 600.562 series are ideal for applications with restricted space. In addition, the nozzle material (316L SS) makes them resistant to increased pressures and temperatures. The projecting tips at the nozzle outlet prevent air penetration into human skin.

These nozzles comply with the OSHA standards.





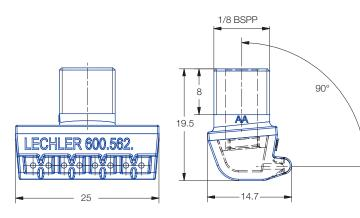
### Jet pattern of 600.562 nozzle series

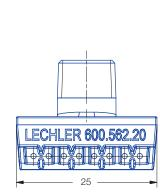


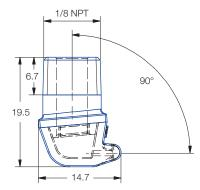


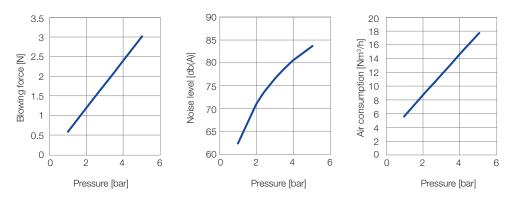
Max. temperature 550 °C











Ordering no.							
	Mat. no.	Code					
Туре	Stainless steel L 316L SS A	1/8 BSPP	1/8 NPT				
600.562.	0	10	-				
600.562.	0	-	20				


Example	Туре	+	Mat. no.	+	Code	=	Ordering no.
of ordering:	600.562.	+	1Y	+	10	=	600.562.1Y.10



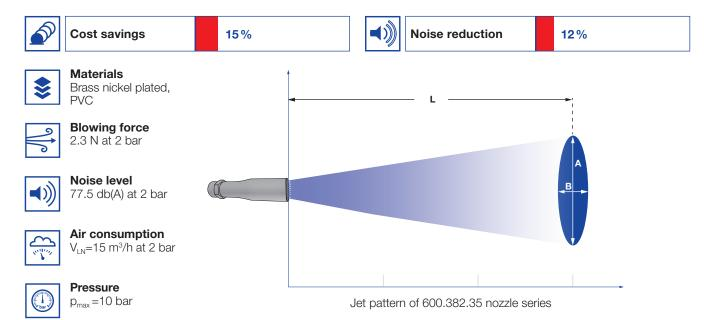
# Mini multi-channel flat jet nozzles for air Series 600.382.35

### Series 600.382.35

The mini multi-channel flat jet nozzles of the 600.382 series generate a narrow, powerful air jet. Very accurate and economical operation is possible thanks to the narrow orifice.



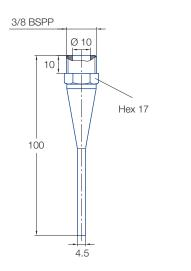
\* Complies with OSHA requirements on noise level



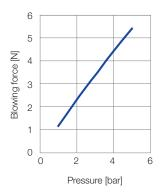


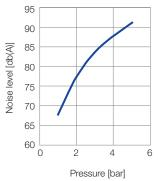
Pressure:	1 bar	3 bar	5 bar 900					
Distance L [mm]:	475	825						
Jet dimensions at L								
A [mm]:	110	170	200					
B [mm]:	85	140	180					

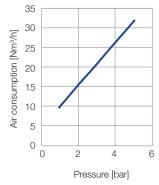












Ordering no.							
	Mat. no.	Code					
	35						
Туре	Brass nickel plated/ PVC	3/8 BSPP					
600.382.35.AE	0	AE					

Example	Туре	+	Mat. no.	+	Code	=	Ordering no.
of ordering:	600.382.	+	35	+	AE	=	600.382.35.AE

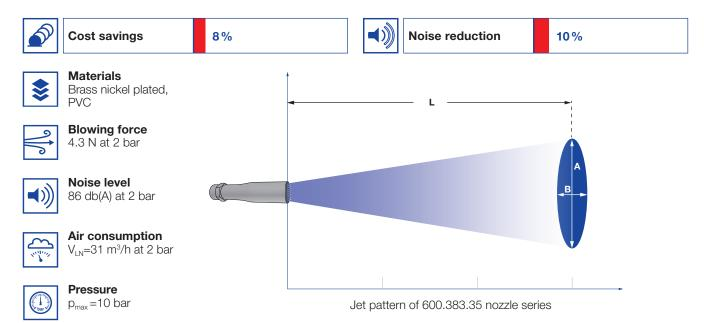
# Intensive multi-channel flat jet nozzles for air Series 600.383.35

### Series 600.383.35

The intensive multi-channel flat jet nozzles of the 600.383 series generate a concentrated, powerful air jet. Due to the flattened design, the jet depth of this nozzle always remains constant even at changing pressures. This permits precise operation even under changing conditions.

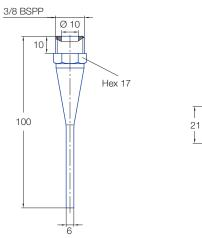


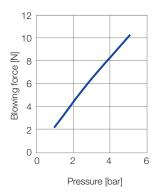
\* Complies with OSHA requirements on noise level

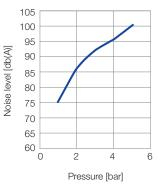


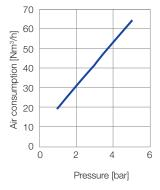


Pressure:	1 bar	3 bar	5 bar 900				
Distance L [mm]:	900	900					
Jet dimensions at L							
A [mm]:	200	425	510				
B [mm]:	230	230	230				









Ordering no.							
	Mat. no.	Code					
Туре	Brass nickel 😡 plated / PVC	3/8 BSPP					
600.383.	0	AE					

Example	Туре	+	Mat. no.	+	Code	=	Ordering no.
of ordering:	600.383.	+	35	+	AE	=	600.383.35.AE

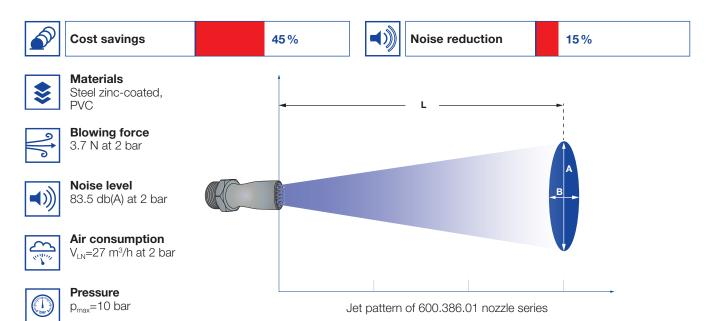
# **Compact multi-channel flat jet nozzles for air Series 600.386.01**

### Series 600.386.01

The compact multi-channel flat jet nozzles of the 600.386 series generate a concentrated, powerful air jet. The compact design of this series makes the nozzles particularly suitable for use in locations that are difficult to access. This permits precise operation in very small spaces.



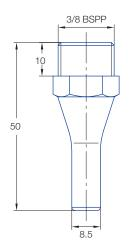
\* Complies with OSHA requirements on noise level

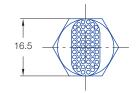


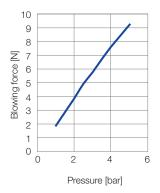


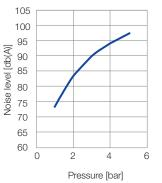
Pressure: 1 bar 3 bar 5 bar Distance L [mm]: 825 900 900 Jet dimensions at L 160 A [mm]: 300 460 215 215 215 B [mm]:

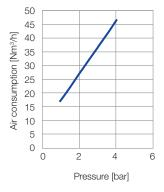












Ordering no.							
	Mat. no.	Code					
Туре	Steel/ 0 PVC	3/8 BSPP					
600.386.	0	AE					

Example	Туре	+	Mat. no.	+	Code	=	Ordering no.
of ordering:	600.386.	+	01	+	AE	=	600.386.01.AE



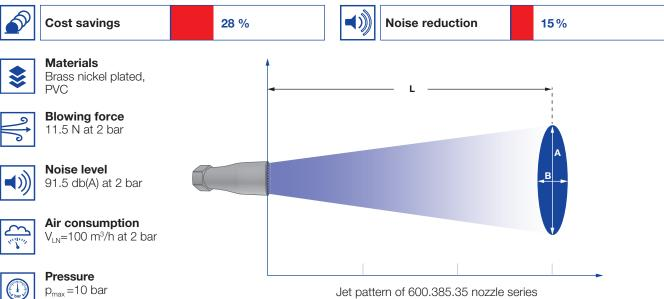
# Maxi multi-channel flat jet nozzles for air Series 600.385.35

### Series 600.385.35

The maxi multi-channel flat jet nozzles of the 600.385 series generate a continuous very powerful air jet. Due to the large nozzle crosssection, this nozzle focuses large quantities of air into a concentrated jet that has a powerful impact even over large distances. Despite this, the noise level still remains low.



\* Complies with OSHA requirements on noise level





50 °C

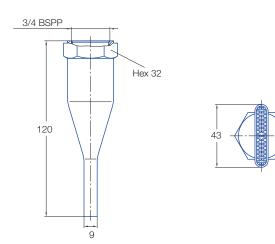
Max. temperature

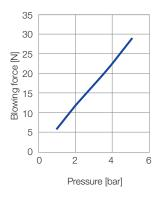
Jet pattern of 600.385.35 nozzle series

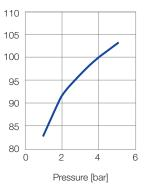


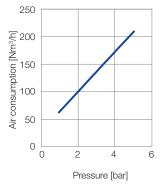
Pressure:	1 bar	3 bar	5 bar 775					
Distance L [mm]:	775	775						
Jet dimensions at L								
A [mm]:	205	255	270					
B [mm]:	200	245	270					











Ordering no.							
	Mat. no.	Code					
Туре	Brass nickel 60 plated/PVC 61	3/4 BSPP					
600.385.	0	AL					

Noise level [db(A)]

Example	Туре	+	Mat. no.	+	Code	=	Ordering no.
of ordering:	600.385.	+	35	+	AL	=	600.385.35.AL

# Flat jet slotted nozzle tips for air or saturated steam Series 679

### Series 679

The flat jet nozzle tips of the 679 series are characterized by their wide, powerful air jet. Due to the special nozzle design, the jet angle is approx.  $70^{\circ} - 90^{\circ}$ . Mounting with a retaining nut allows for an easy installation and alignment of the nozzles.





Materials Stainless steel 316Ti SS, Brass



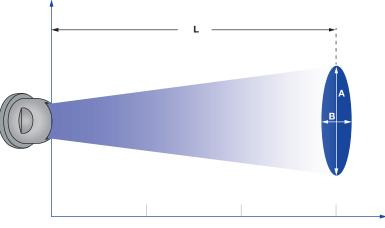
**Noise level** 67-92 db(A) at 2 bar



Air consumption see table



 $\begin{array}{l} \textbf{Pressure} \\ \textbf{p}_{max} = 10 \text{ bar} \end{array}$ 



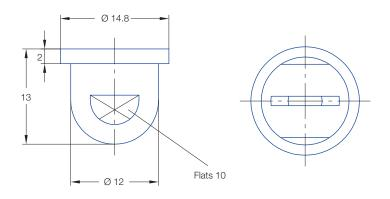
Jet pattern of 679 nozzle series

Pressure:		1 bar	3 bar	5 bar
679.037	Distance L [mm]:	50	100	150
	A [mm]:	110	260	380
	B [mm]:	25	35	45
679.117	Distance L [mm]:	50	125	150
	A [mm]:	100	250	310
	B [mm]:	25	30	35
679.255	Distance L [mm]:	375	500	500
	A [mm]:	90	190	280
	B [mm]:	90	90	90

Pressure:		1 bar	3 bar	5 bar
679.415	Distance L [mm]:	675	900	900
	A [mm]:	160	300	460
	B [mm]:	215	215	215
679.495	Distance L [mm]:	900	900	900
	A [mm]:	200	425	510
	B [mm]:	230	230	230







Spray	Ordering no.			А				· · ·				
angle	angle Mat. no.			Ø [mm]	Ů, Air [m³/h]			<b>M</b> Saturated steam [kg/h]				
	17 30		30			<b>p</b> [ł	bar]			p [bar]		
	Туре	316TI SS	Brass		0.5	2.0	5.0	10.0	0.5	2.0	5.0	10.0
approx.	679.037	-	0	1.2	1.50	3.00	6.00	11.00	1.20	2.30	4.60	8.30
70°-90°	679.085	0	0	1.3	2.00	4.00	8.00	14.70	1.60	3.10	6.10	11.10
	679.117	0	0	1.5	2.10	4.20	8.40	15.40	1.70	3.30	6.50	11.70
	679.165	0	0	1.8	2.60	5.10	10.30	18.80	2.00	4.10	8.00	14.30
	679.255	0	0	2.1	3.60	7.30	14.50	26.60	2.80	5.70	11.20	20.20
	679.365	0	0	2.8	6.30	12.70	25.40	46.50	5.00	10.00	19.60	35.30
	679.415	0	0	3.6	10.20	20.30	40.70	74.60	8.00	16.00	31.40	56.70
	679.495	0	0	4.3	15.60	31.10	62.20	114.00	12.40	24.80	48.50	87.60

A = Equivalent bore diameter

Example	Туре	+	Mat. no.	=	Ordering no.
of ordering:	679.037.	+	30	=	679.037.30.00

## Flat jet tongue-type nozzles for air or saturated steam Series 686

#### Series 686

The flat jet tongue-type nozzles of the 686 series are suitable for short blowing distances. The compact design allows for large jet widths even for small spaces. The versions in brass and stainless steel 303 SS can also be used with high ambient temperatures.





Materials Stainless steel 303 SS, Brass



Noise level 73-84 db(A) at 2 bar



Air consumption see table

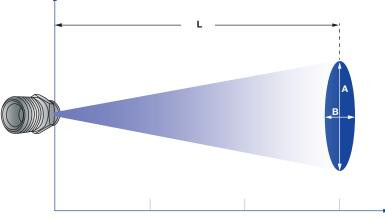


Pressure

 $p_{max} = 30 \text{ bar}$ 



Max. temperature 550 °C (Stainless steel) 240 °C (Brass)

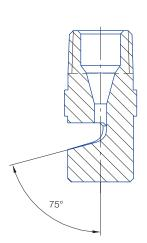


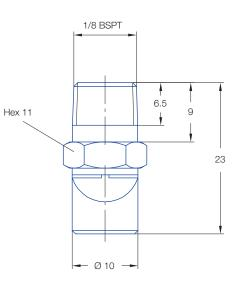
Jet pattern of 686 nozzle series

Pressure:		1 bar	3 bar	5 bar
686.408	686.408 Distance L [mm]:		80	125
	A [mm]:	35	50	60
	B [mm]:	15	40	50
686.528	Distance L [mm]:	60	100	150
	A [mm]:	75	140	210
	B [mm]:	20	40	50
686.608	Distance L [mm]:	90	175	250
	A [mm]:	145	230	350
	B [mm]:	25	45	55

Pressure:		1 bar	3 bar	5 bar
686.688	Distance L [mm]:	150	400	525
	A [mm]:	230	560	740
	B [mm]:	40	80	100
686.728	Distance L [mm]:	180	230	375
	A [mm]:	170	360	530
	B [mm]:	50	50	70







Spray	Orderin	g no.			В	n	<b>Ú</b> , Air [m³/h]			N	Saturated	stoom [kg/	bl	
angle	Mat. no. Code		Code	Ø [mm]	11	▼n ∧u [i1171i]				M Saturated steam [kg/h]				
		16	30		firmin		<b>p</b> [bar]			<b>p</b> [bar]				
$\sim$	Туре													
	туре	303 SS	Brass	1/8 BSPT			1.0	2.0	5.0	10.0	1.0	2.0	5.0	10.0
27°-47°	686.408	0	0	CA	1.0	75°	1.07	1.60	3.20	5.86	0.88	1.31	2.57	4.64
	686.488	0	0	CA	1.3	75°	1.76	2.64	5.29	9.69	1.46	2.17	4.25	7.67
approx.	686.528	0	0	CA	1.5	75°	2.20	3.31	6.61	12.13	1.83	2.71	5.31	9.59
70°	686.568	0	0	CA	1.7	75°	2.73	4.09	8.19	15.01	2.27	3.36	6.57	11.87
	686.608	0	0	CA	1.9	75°	3.35	5.02	10.04	18.40	2.78	4.11	8.06	14.55
	686.688	0	0	CA	2.4	75°	5.45	8.18	16.36	30.00	4.53	6.71	13.14	23.72
	686.728	0	0	CA	2.7	75°	6.88	10.33	20.65	37.86	5.71	8.46	16.58	29.94
	686.808	0	0	CA	3.4	75°	10.89	16.33	32.66	59.87	9.04	13.28	26.22	47.35

B = bore diameter

Example	Туре	+	Mat. no.	+	Code	=	Ordering no.
of ordering:	686.408	+	16	+	CA	=	686.408.16.CA

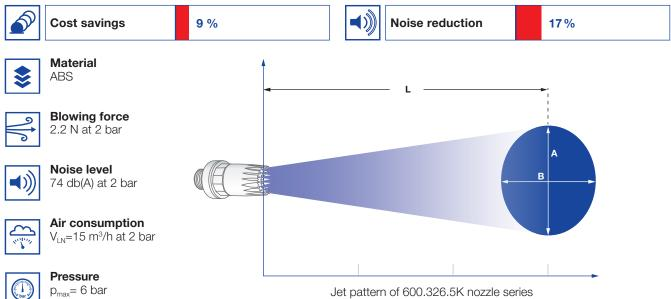


## Multi-channel round jet nozzles for air Series 600.326.5K

#### Series 600.326.5K

The multi-channel round jet nozzles of the 600.326 series generate a powerful, circular air jet. The noise level and air consumption remain low even at higher air pressures. The special geometry at the nozzle outlet prevents air penetration into human skin. These nozzles comply with the OSHA standards.



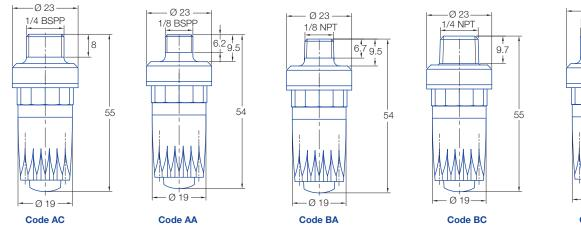


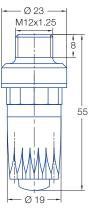
Jet pattern of 600.326.5K nozzle series



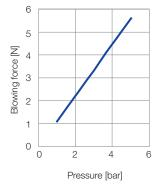
Pressure:	1 bar	3 bar	5 bar 900			
Distance L [mm]:	700	900				
Jet image dimensions at L						
A [mm]: 160 220 260						
B [mm]:	160	220	260			

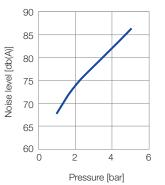


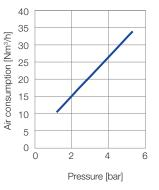












Ordering no.					
Туре	Code	Connection thread			
600.326.5K	AC	1/4 BSPP			
(Material: ABS)	AA	1/8 BSPP			
	BA	1/8 NPT			
	BC	1/4 NPT			
	HG	M12 x 1.25			

Example	Туре	+	Code	=	Ordering no.
of ordering:	600.326.5K	+	AC	=	600.326.5K.AC

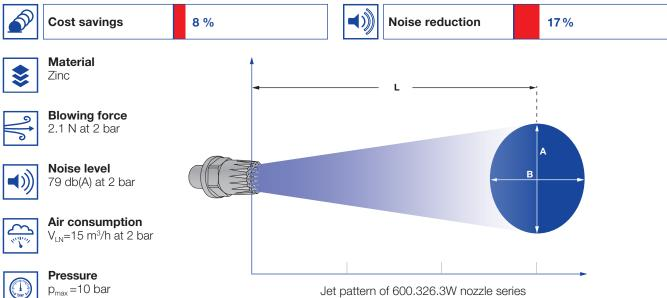


## Multi-channel round jet nozzles for air Series 600.326.3W

#### Series 600.326.3W

The multi-channel round jet nozzles of the 600.326 series generate a powerful, circular air jet. The noise level and air consumption remain low even at higher air pressures. The zinc version permits use at increased pressure and temperature. The special geometry at the nozzle outlet prevents air penetration into human skin. These nozzles comply with the OSHA standards.







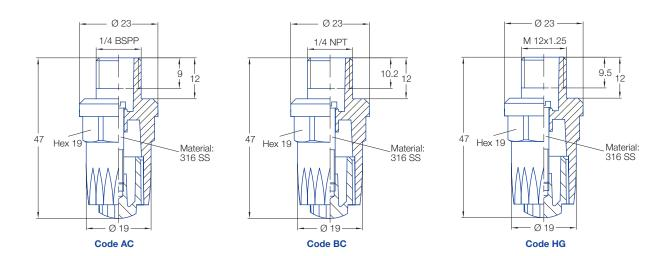


Max. temperature

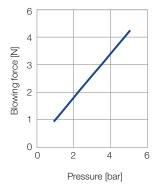
90 °C

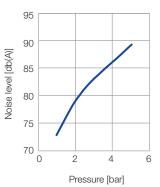
Pressure:	1 bar	1 bar 3 bar		
Distance L [mm]:	700	900	900	
	Jet dimens	ions at L		
A [mm]:	160	220	260	
B [mm]:	160	220	260	

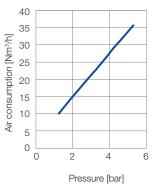












Ordering no.			
Туре	Connection thread		
	AC	1/4 BSPP	
600.326.3W (Material: Zinc GD-Z410)	BC	1/4 NPT	
	HG	M 12x1.25	


Example	Туре	+	Code	=	Ordering no.
of ordering:	600.326.3W	+	AC	=	600.326.3W.AC

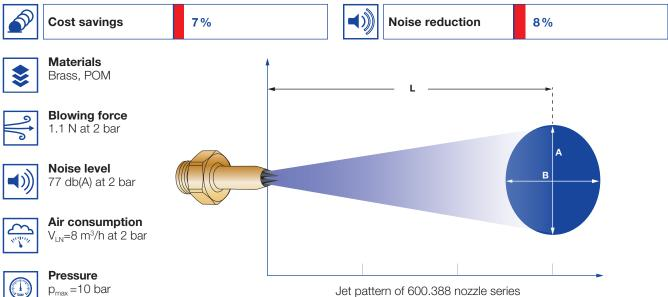
Also as a high-temperature version of brass available on request.

## Mini multi-channel round jet nozzles for air Series 600.388.30

#### Series 600.388.30

The mini multi-channel round jet nozzles of the 600.388 series generate a point of concentrated air even at large distances. The compact design of this series makes the nozzles particularly suitable for use in locations that are difficult to reach. The special design at the nozzle outlet prevents air penetration into human skin. These nozzles comply with the OSHA standards.





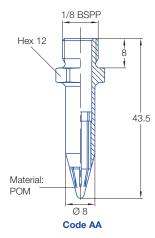
#### Jet pattern of 600.388 nozzle series

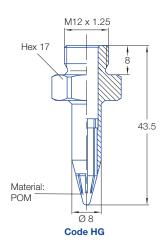


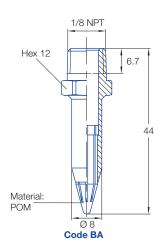
Pressure:	1 bar	3 bar	5 bar						
Distance L [mm]:	500	750	900						
Jet image dimensions at L									
A [mm]:	130	185	260						
B [mm]:	130	185	260						

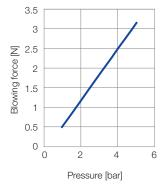
Max. temperature 50 °C

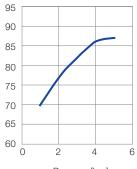




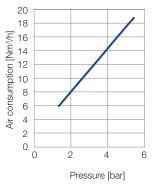












Ordering no.	Connection thread	
Туре		
	AA	1/8 BSPP
600.388.30 (Material: Brass/POM)	HG	M 12 x 1.25
	BA	1/8 NPT

Noise level [db(A)]

Example	Туре	+	Code	=	Ordering no.
of ordering:	600.388.30	+	AA	=	600.388.30.AA


Also as a high-temperature version of stainless steel 316L SS available on request.

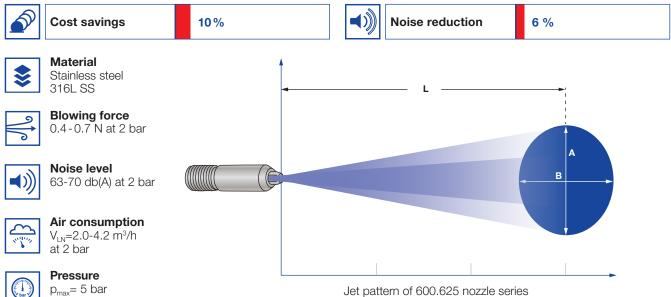


## Micro multi-channel round jet nozzles for air Series 600.625.1Y

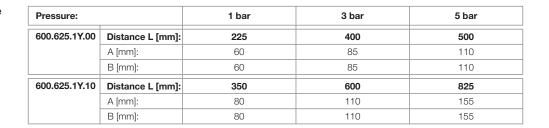
#### Series 600.625.1Y

The micro multi-channel round jet nozzles of the 600.625 series generate a powerful, point of air jet. Thanks to its ultra-compact design, this nozzle is particularly suitable for use in locations that are difficult to reach. Since this nozzle is made completely of stainless steel 316L SS, it meets even the highest thermal requirements. The special design at the nozzle outlet prevents air penetration into human skin. These nozzles comply with the OSHA standards.



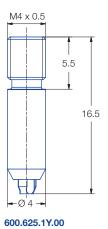


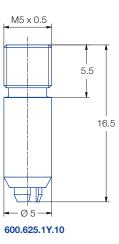
Jet pattern of 600.625 nozzle series

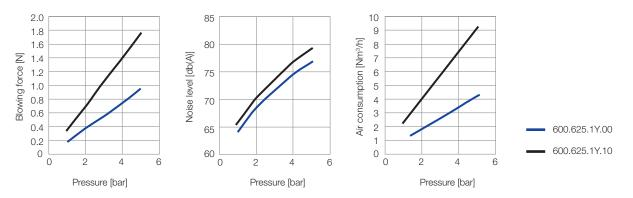


Max. temperature 550 °C









Ordering no.			
	Mat. no.	Connecti	on thread
	1Y		
Туре	Stainless steel 316L SS	M4 x 0.5	M5 x 0.5
600.625.	0	00	-
600.625.	0	-	10

Example	Туре	+	Mat. no.	+	Code	=	Ordering no.
of ordering:	600.625	+	1Y	+	00	=	600.625.1Y.00

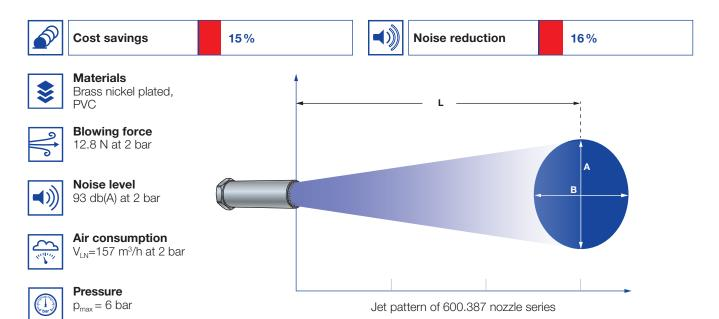
## Maxi multi-channel round jet nozzles for air Series 600.387.35

#### Series 600.387.35

The maxi multi-channel round jet nozzles of the 600.387 series generate a circular, very powerful air jet. Due to the large nozzle crosssection, these nozzles focus large quantities of air into a concentrated jet that has a powerful impact even over large distances. In spite of this, the noise level still remains low.

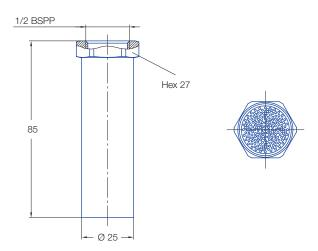


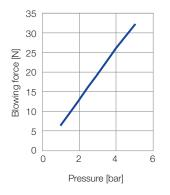
\* Complies with OSHA requirements on noise level

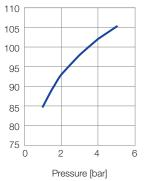


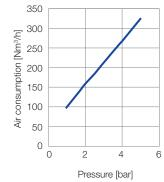


Pressure:	1 bar	3 bar	5 bar						
Distance L [mm]:	800	800	800						
Jet dimensions at L									
A [mm]:	220	255	310						
B [mm]:	220	255	310						









Ordering no.							
	Mat. no.	Code					
Туре	Brass nickel plated, ଙ PVC	1/2 BSPP					
600.387.	0	AH					

Noise level [db(A)]

Example	Туре	+	Mat. no.	+	Code	=	Ordering no.
of ordering:	600.387.	+	35	+	AH	=	600.387.AH.00

## Solid jet nozzles for air or saturated steam Series 544

#### Series 544

The solid jet nozzles of the 544 series generate a targeted solid jet of air. These nozzles are from Lechler's standard range, which offer a large choice of different performance ratings. The stainless steel version of this series also permits use at higher temperatures.



\* Complies with OSHA requirements on noise level



**Material** Stainless steel 303 SS



Blowing force 0.25-2.9 N at 2 bar



Noise level 65-90 db(A) at 2 bar



Air consumption

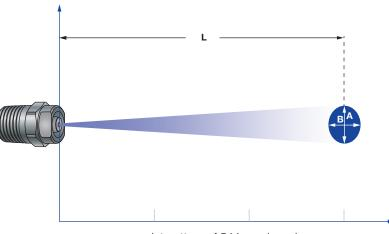




**Pressure** p<sub>max</sub> = 30 bar



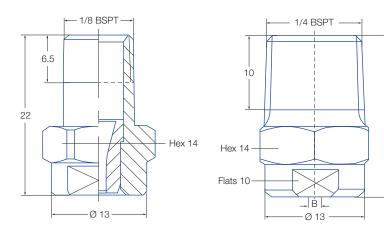
Max. temperature 550 °C



Jet pattern of 544 nozzle series

Pressure:		1 bar	3 bar	5 bar
544.360	Distance L [mm]:	175	325	400
	A [mm]:	50	75	100
	B [mm]:	50	75	100
544.480	Distance L [mm]:	250	400	475
	A [mm]:	70	120	150
	B [mm]:	70	120	150
544.640	Distance L [mm]:	400	650	825
	A [mm]:	105	175	225
	B [mm]:	105	175	225
544.800	Distance L [mm]:	750	900	900
	A [mm]:	180	260	280
	B [mm]:	180	260	280





Ordering	no.			В								
	Mat. no.	Co	ode	Ø [mm]	<b>Ý</b> <sub>n</sub> Air [m³/h]			M Saturated steam [kg/h]				
	16					<b>b</b> [j	oar]			<b>p</b> [t	oar]	
Туре	303 SS	1/8 BSPT	1/4 BSPT		1	2	3	5	1	2	3	5
544.360	0	CA	CC	1.05	0.93	1.40	1.92	2.88	0.77	1.14	1.64	2.42
544.400	0	CA	CC	1.30	1.43	2.14	2.94	4.41	1.18	1.75	2.51	3.71
544.480	0	CA	CC	1.33	1.67	2.51	3.42	5.13	1.39	2.06	2.92	4.23
544.560	0	CA	CC	1.69	2.58	3.87	5.27	7.90	2.14	3.18	4.50	6.66
544.640	0	CA	CC	2.09	4.33	6.50	8.81	13.22	3.60	5.33	7.52	11.13
544.720	0	CA	CC	2.66	6.85	10.27	14.00	21.02	5.68	8.42	11.96	17.70
544.800	0	CA	CC	3.30	10.75	16.12	21.87	32.81	8.92	13.21	18.66	27.63

B = bore diameter

Example	Туре	+	Mat. no.	+	Code	=	Ordering no.
of ordering:	544.360	+	16	+	CA	=	544.360.16.CA



## Multiple solid stream nozzles for air or saturated steam Series 540 / 541

#### Series 540 / 541

The multiple solid stream nozzles of the 540/541 allow delivery of gases and other media at an angle of approx. 240° through 40 individual holes. Thanks to their robust design, these nozzles can be used under difficult conditions, including being immersed in liquid media.





Material Stainless steel 303 SS

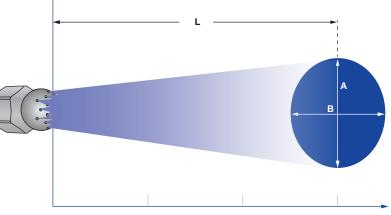


## Air consumption see table



**Pressure**  $p_{max} = 10$  bar

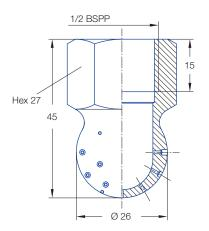




Jet pattern of 540 / 541 nozzle series

Pressure:		3 bar	5 bar	
540.909	Distance L [mm]:	375	725	850
	A [mm]:	80	160	170
	B [mm]:	80	160	170
541.109	Distance L [mm]:	800	800	800
	A [mm]:	195	290	325
	B [mm]:	195	290	325
541.239	Distance L [mm]:	800	800	800
	A [mm]:	220	225	260
	B [mm]:	220	225	260





Spray angle	Ordering no.	Mat. no.	B Ø [mm]		<b>Ý</b> <sub>n</sub> Air	[m³/h]		₩ Saturated steam [kg/h]				
A		16			p [ł	oar]		p [bar]				
	Туре											
		SS										
		303		1	2	3	5	1	2	3	5	
approx.	540.909	0	0.8	22.80	34.20	45.50	68.30	18.10	26.90	35.50	52.70	
approx. 240°	540.989	0	1.0	35.50	53.30	71.00	106.50	28.20	41.70	55.10	81.70	
	541.109	0	1.5	83.30	124.90	166.50	249.80	66.00	97.70	129.20	191.60	
	541.189	0	2.0	129.70	194.50	259.30	389.00	103.00	152.60	201.70	299.10	
	541.239	0	2.3	167.20	250.80	334.30	501.50	133.20	197.30	260.80	386.60	

B = bore diameter

Example	Туре	+	Mat. no.	=	Ordering no.
of ordering:	540.909	+	16	=	540.909.16



#### **Ball joints**

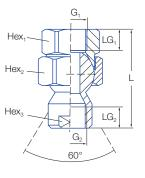
For swivel mounting, Lechler ball joints can be used with low-noise flat jet and round jet nozzles. 30° swivel range in all directions. No wearing seals, long-term problemfree operation, even with frequent adjustment.

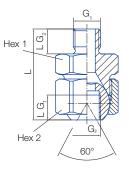
 $p_{max} = 25 \text{ bar}$ 

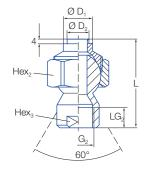












Connection		Orderi	ng no.													
	Mat. no. eg Dimension								ons (mm)	(SS)						
		16	16	30	ŏ											(Brass)
	Туре	303 SS/ 316Ti SS	303 SS	Brass		D <sub>1</sub>	D <sub>2</sub>	G <sub>1</sub> BSPP	G₂ BSPP	L <sub>G1</sub>	L <sub>G2</sub>	L	Hex <sub>1</sub>	Hex <sub>2</sub>	Hex <sub>3</sub>	Weight
	092.020	-	0	0	AD	-	-	1/4	1/4	12.0	11.5	60.3	27	27	17	60 g
Ball joints with	1 092.021	-	0	0	AF	-	-	3/8	1/4	12.0	11.5	58.3	27	27	17	80 g
thread connection	2 092.024	-	0	0	AC	-	-	1/4	1/4	12.0	12.0	44.0	27	27	-	140 g
	2 092.030	-	0	0	AE	-	-	3/8	3/8	12.0	12.0	44.0	27	30	-	160 g
Ball joints with	3 092.020	0	-	-	SD	20.0	15.0	-	1/4	-	11.5	64.3	-	27	17	60 g
welding connection	3 092.030	0	-	-	SF	22.0	15.0	-	3/8	-	12.0	58.7	-	30	19	80 g

Example	Туре	+	Mat. no.	+	Code	=	Ordering no.
of ordering:	092.020	+	16	+	AD	=	092.020.16.AD

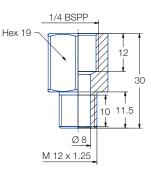
#### Nipple

095.016.30.14.23.0

The nipple made of brass allows for connection of nozzles with compressed air guns. Suitable for the series:

600.130 600.283 600.332 600.606 600.493 600.484 600.326 544

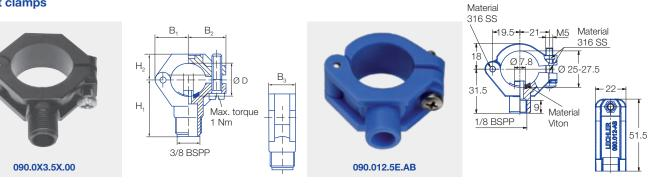






# Accessories Eyelet clamps / Double nipples / Nuts

#### **Eyelet clamps**

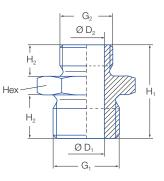


Ordering							Dimer	nsions (mr	n]						
	l	Mat. no												(Polyamid)	
	51	53	5E	2											
Туре	Polyamid	Polypropylene	PVDF	Pipe D Ø Ø			B <sub>R</sub> * Ø	В** Ø	B <sub>1</sub>	B <sub>2</sub>	B <sub>3</sub>	H <sub>1</sub>	H <sub>2</sub>	Weght (Pc	
090.053	0	0	0		3.8"	16.5-18.0	6.0	6.2 - 6.4	19.0	22.0	18.5	34.5	14.5	20 g	
090.003	0	0	0	ര ഇ	1/2"	20 - 22.0	6.0	6.2 - 6.4	21.2	23.8	18.5	36.5	16.5	20 g	
090.013	0	0	0	Material 304 SS	3/4"	25 - 27.5	7.6	7.8 - 8.0	24.5	26.5	22.0	39.5	17.5	25 g	
090.023	0	0	0	Σõ	1"	32 - 34.5	10.6	10.8 - 11.0	30.0	31.0	22.0	44.0	21.0	32 g	
090.033	0	0	0		1 1/4"	40 - 43.0	12.6	12.8 - 13.0	34.0	35.5	25.0	48.0	25.0	38 g	
090.012	-	-	0	316 SS	3/4"	25 - 27.5	7.8	8.0 - 8.2	19.5	21.0	22.0	31.5	18.0	40 g	

 ${}^{*}B_{R} \emptyset = Spigot diameter$  ${}^{**}B \emptyset = Recommended bore diameter$ 

#### **Double nipples**

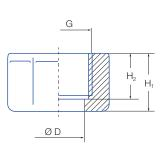




Order	ring no		Dimensions [mm]							
	Mat	. no.								(Brass)
	17	30								
Туре	316Ti SS	Brass	G1 BSPP	G₂ BSPP	H <sub>1</sub>	H <sub>2</sub>	D <sub>1</sub>	$D_2$	Hex	Weight
065.215	0	0	3/8	1/4	25	10	10	7	22	30 g
065.211	0	0	3/8	3/8	25	10	11.5	-	22	25 g

#### **Retaining nuts**





	Ord	dering	no.										
		N	1at. no	э.									
	16	17	30	56	5E								
Туре	303 SS	316Ti SS	Brass	POM	PVDF	G BSPP	H <sub>1</sub>	H <sub>2</sub>	D	Hex	Weight (Brass)		
065.200	0	0	0	-	-	3/8	13.0	10.0	12.8	22	25 g		
065.200	-	-	-	0	0	3/8	14.5	11.5	12.8	22	25 g		

#### ENGINEERING YOUR SPRAY SOLUTION



#### Lechler GmbH · Precision Nozzles · Nozzle Systems Ulmer Strasse 128 · 72555 Metzingen, Germany · Phone +49 7123 962-0 · info@lechler.de · www.lechler.com

ASEAN: Lechler Spray Technology Sdn. Bhd. • 22, Jln. Astaka 4B/KU2 • Bdr. Bukit Raja • 41050 Klang • Malaysia • Phone +603 3359 1118 • info@lechler.com.my Belgium: Lechler S.A./N.V. • Avenue Newton 4 • 1300 Wavre • Phone +32 10 225022 • info@lechler.be China: Lechler Nozzle Systems (Changzhou) Co., Ltd. • No.99 Decheng Rd, Jintan, Changzhou, JS 213200, P.R.C • Phone +86 400-004-1879 • info@lechler.com.cn Finland: Lechler Oy • Ansatie 6 a C 3 krs • 01740 Vantaa • Phone +358 207 856880 • info@lechler.fi France: Lechler France SAS • Parc de la Haute Maison • 6, Allée Képler, Bâtiment C2 • 77420 Champs-sur-Marne • Phone +33 1 49882600 • info@lechler.fr Great Britain: Lechler Ltd. • 1 Fell Street, Newhall • Sheffield, S9 2TP • Phone +44 114 2492020 • info@lechler.com India: Lechler (India) Pvt. Ltd. • Plot B-2 • Main Road • Wagle Industrial Estate Thane • 400604 Maharashtra • Phone +91 22 40634444 • lechler@lechlerindia.com Italy: Lechler Spray Technology S.r.I. • Via Don Dossetti, 2 • 20074 Carpiano (Mi) • Phone +39 02 98859027 • info@lechleritalia.com Spain: Lechler, S.A. • C / Isla de Hierro, 7 – Oficina 1.3 • 28703 San Sebastián de los Reyes (Madrid) • Phone +34 91 6586346 • info@lechler.es Sweden: Lechler AB • Hävertgatan 29 • 254 42 Helsingborg • Phone +46 18 167030 • info@lechler.se USA: Lechler Inc. • 445 Kautz Road • St. Charles, IL 60174 • Phone +1 630 3776611 • info@lechler.se