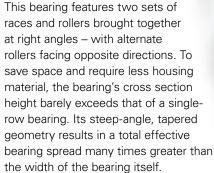
## Crossed Roller **Precision** Bearings

# TIMKE Where You Turn

Designed to offer the highest levels of rotation accuracy and rigidity while conserving space and saving material costs.

#### **Applications**

- Precision rotary and indexing tables for machine tools
- Vertical and horizontal boring mills
- Vertical grinding machines
- Rotary surface grinding machines
- Large gear hobbing machines
- Turrets gun and radar
- Large telescopes (radio and optical)
- Swiveling cameras
- Steering pivots and castors
- Pivots where height is restricted
- Microscope tables
- Crane center pivots
- Swiveling bogies
- Welding manipulators
- Large tanker mooring buoys
- Rotary assembly jigs
- Industrial robots



Able to withstand high overturning moments, the crossed roller bearing is ideal for the table bearing of machine tools, including vertical boring and



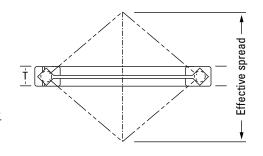
application where space is limited and the lowest possible center of gravity of a rotating mass is required.

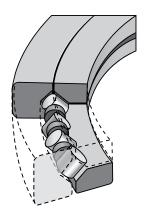
Features	Benefits
Two rows of rollers in the space of one     Cross section occupies little space	Less housing material     Machining requirements reduced     Reduced cost
Roller configuration gives wide effective spread     Line contact on roller and raceway	Maximum accuracy of rotation     High stability     Greater tilting stiffness
Adjustable design for optimum preload	Longer expected bearing life     Maximum rigidity     Minimum runout
Relubrication ability – lubricant, fed between the single races, may pass out at each side of the bearing	Allows lubricants and contaminants to be purged
Nylon separators	Low inertia     Low running torque
Case-carburized steel	Provides tough, shock-resistant core and hard, wear-resistant surfaces



Type TXRDO

Schematic showing the principle of the crossed roller bearing, where two sets of rollers are at right angles to each other (alternate rollers facing opposite directions) within a section height 'T'. Total effective bearing spread and, hence, stability of the bearing is much greater than the actual section height 'T'.





The bearing's most common configuration is type TXRDO, featuring a double outer race and two inner rings, with rollers spaced by nylon separators. Other configurations to fit specific application needs are available. We will be happy to recommend a configuration for your environment and application.

Timken crossed roller bearings are available in bore sizes ranging from 203.200 mm to 1549.400 mm (8 in. to 61 in.), with radial and axial runouts as low as  $5.08 \mu m$  (0.0002 in.); other design configurations are available.

For more information, please consult an authorized Timken distributor or sales representative.

Type TXRDO

#### Dimensions and Ratings Crossed Roller Bearing Type TXRDO<sup>(1)</sup>

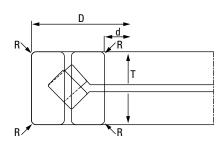
(Double Outer Race - Two Inner Races)

Metric Precision Levels S, P								
D	d	T	R	Load Ratings <sup>(2)</sup>		K(4)	Preload <sup>(5)</sup>	Part
0.D.	Bore	Width	Radius	Radial <sup>(3)</sup>	Axial	I Kin	rreidad	Number
mm in.	mm in.	mm in.	mm in.	kN lbs.	kN lbs.		mm in.	
<b>400.000</b> 15.748	<b>300.000</b> 11.8110	<b>37.000</b> 1.4567	<b>1.5</b> 0.06	<b>63.0</b> 14200	<b>80.1</b> 18000	0.45	<b>0.025 to 0.040</b> 0.001 to 0.0015	JXR637050
<b>425.000</b> 16.7323	<b>310.000</b> 12.2047	<b>45.000</b> 1.7717	<b>2.5</b> 0.10	<b>82.2</b> 18500	<b>102.0</b> 22900	0.46	<b>0.025 to 0.040</b> 0.001 to 0.0015	JXR652050
<b>495.000</b> 19.4882	<b>370.000</b> 14.5669	<b>50.000</b> 1.9685	<b>3.0</b> 0.12	<b>93.6</b> 21000	<b>119.0</b> 26800	0.45	<b>0.040 to 0.050</b> 0.0015 to 0.002	JXR699050

Inch Precision Levels 3, 0								
D	d	Т	R	Load R	atings <sup>(2)</sup>	K(4)	Preload <sup>(5)</sup>	Part
0.D.	Bore	Width	Radius	Radial <sup>(3)</sup>	Axial	N <sup>(*)</sup>	Freioau**	Number
mm in.	mm in.	mm in.	mm in.	kN lbs.	kN lbs.		mm in.	
<b>279.400</b> 11.0000	<b>203.200</b> 8.0000	<b>31.750</b> 1.2500	<b>1.5</b> 0.06	<b>51.2</b> 11500	<b>61.4</b> 13800	0.48	<b>0.025 to 0.040</b> 0.001 to 0.0015	XR496051
<b>457.200</b> 18.0000	<b>330.200</b> 13.0000	<b>63.500</b> 2.5000	<b>3.3</b> 0.13	<b>100.0</b> 22500	<b>123.0</b> 27600	0.47	<b>0.040 to 0.050</b> 0.0015 to 0.002	XR678052
<b>609.600</b> 24.0000	<b>457.200</b> 18.0000	<b>63.500</b> 2.5000	<b>3.3</b> 0.13	<b>141.0</b> 31600	<b>178.0</b> 40100	0.45	<b>0.040 to 0.050</b> 0.0015 to 0.002	XR766051
<b>760.000</b> 29.9213	<b>580.000</b> 22.8346	<b>80.000</b> 3.1500	<b>6.4</b> 0.25	<b>215.0</b> 48400	<b>234.0</b> 52500	0.46	<b>0.075 to 0.100</b> 0.003 to 0.004	XR820060
<b>914.400</b> 36.0000	<b>685.800</b> 27.0000	<b>79.375</b> 3.1250	<b>3.3</b> 0.13	<b>270.0</b> 60700	<b>343.0</b> 77200	0.45	<b>0.075 to 0.100</b> 0.003 to 0.004	XR855053
<b>1117.600</b> 44.0000	<b>901.700</b> 35.5000	<b>82.550</b> 3.2500	<b>3.3</b> 0.13	<b>300.0</b> 67400	<b>395.0</b> 88900	0.44	<b>0.100 to 0.150</b> 0.004 to 0.006	XR882055
<b>1327.150</b> 52.2500	<b>1028.700</b> 40.5000	<b>114.300</b> 4.5000	<b>3.3</b> 0.13	<b>405.0</b> 91000	<b>534.0</b> 120000	0.44	<b>0.125 to 0.180</b> 0.005 to 0.007	XR889058
<b>1828.800</b> 72.0000	<b>1549.400</b> 61.0000	<b>101.600</b> 4.0000	<b>3.3</b> 0.13	<b>516.0</b> 116000	<b>698.0</b> 157000	0.43	<b>0.150 to 0.200</b> 0.006 to 0.008	XR897051

<sup>(1)</sup>Not all types and sizes are listed. Other design configurations are available. Contact your Timken representative for further information.

<sup>(5)</sup>Preload set by adjustments to top inner ring clamping spacer plate. Value ranges listed apply to typical lower speed applications. Other preload values may be appropriate, and are available on request. Contact your Timken representative.



### TIMKEN Where You Turn

Bearings • Steel •
Precision Components • Lubrication
• Seals • Remanufacture and Repair •

Industrial Services

www.timken.com

The Timken Company.

Timken® is the registered trademark of

©2009 The Timken Company xxM xx-09-xx Order No. 5494

<sup>(2)</sup>Load calculations based on 500 RPM for 3000 hours. (3)Two-row radial load rating shown.

<sup>(4)</sup>K-factor is a ratio of radial load rating to axial load rating – see Engineering Section of Machine Tool Catalog for usage.