

The Ez Chain Tools

Design Drives Efficiency

- EZ Breaker Chain Breaker®
- EZ Chain Rack®
- EZ Chain Wear Gauge®



EZ Breaker Chain Breaker®

EZ BREAKER is a compact, easy to use tool for cutting roller chain. This simple, rugged piece of equipment will stand up to the abuses of the shop, farm, or industrial environment.

Cut your chain breaking jobs down to size

EZ BREAKER will cut ANSI roller chain sizes 35 through 100H, 40-2 through 80-2, 2040 through 2060H, and 550 through 557 with a simple pull of the handle. No more grinding off pin heads! No more hammers and punches! No more ruined chain!

EZ BREAKER uses powerful cam-action to push both chain pins through the link plates with an easy pull of the handle. Breaking different chain sizes is EZ!

Precision Die Sets for each chain size are easily interchangeable. Changing from one Die Set to another can be accomplished in a few seconds!

The time consuming, tedious job of breaking chain is now accomplished with a single pull of the handle. EZ BREAKER links price and Value!


EZ BREAKER has interchangeable Die Sets that make it EZ to switch from one size chain to another!

Available Chain Tools

Hand Breakers/Accessories

Chain Pullers





Replacement tips and screw assemblies available.

EZ Chain Rack®

Using the EZ CHAIN RACK® is simple.
Learn how, in three EZ steps, you can make it EZ to store and cut Drives brand precision roller chain. The EZ CHAIN RACK® is designed to be versatile, allowing four positions to hold fifty-foot reels of chain. It is as easy as 1-2-3.

FEATURES

Construction

- High quality welded construction
- Stand alone base
- 31" x 31" x 51" (rough dimensions)

Center Shafts

- Individually clutched to prevent chain from uncoiling
- Four stations
- Will hold two fifty-foot reels of #40 or #50 chain per station
- OR holds one fifty-foot reel of #60, #60H or #80 chain per station

Gear Box


- Allows EZ-Switch from size to size
- Rotates in both directions

EZ as 1-2-3


Three **EZ** Steps



Insert square clutched shaft in roller chain spool.



Set clutch assembly and spool into rack.



Dispense USA roller chain and cut with EZ Breaker.

Always use proper safety equipment when breaking chain.

F7 Chain Wear Gauge®

The **EZ Chain Wear Gauge**[®] accurately checks up to 9 sizes of American Standard roller chains and up to 7 sizes of Premium British Standard roller chains. Quick and easy to use, go or no-go gauge system gives immediate feedback. The EZ Chain Wear Gauge[®] will fit into limited spaces and quickly lets the user know if the chain is worn out.

FEATURES

Construction

- Precision ground, pre-hardened tool steel
- Convenient grip handle with pre-drilled holes for hanging, to keep you organized

Part Numbers

Available in three chain gauge sizes:

- #35 chain #100 chain = Part #60637
- #06B chain #24B chain = Part #61904 (Actual gauge dimensions: 8.75" L x 0.625" W x 0.188" H)
- #80 chain #240 chain = Part #60638 (Actual gauge dimensions: 18" L x 1.5" W x 0.250" H)

Note: Gauge should be in line, directly below any outside link plate.

CAUTION: Follow all standard safety measures while using the EZ Chain Wear Gauge. (i.e. - Lock-out/ Tag-out, Power Off)

EZ Chain Wear Gauge®

Check the life of your chain

Step 1




Identify chain pitch size.

Step 2



Locate the corresponding step on the gauge.

step 3



Check gauge for fit between any two roller links. (Perform with chain in tension.)





If the gauge step fits through the checkpoint, the chain is worn out and needs to be replaced.



EZ Chain Tools

Drives Part No.	Description	UM
BASE UNITS		
45785	CHAIN EZ BREAKER BASE UNIT	EA
	DIE SETS	
46287	CHAIN EZ BREAKER DIE SET-#35	EA
45787	CHAIN EZ BREAKER DIE SET-#41	EA
45789	CHAIN EZ BREAKER DIE SET-#40	EA
52324	CHAIN EZ BREAKER DIE SET-#40-2R	EA
45791	CHAIN EZ BREAKER DIE SET-#50	EA
52326	CHAIN EZ BREAKER DIE SET-#50-2R	EA
45793	CHAIN EZ BREAKER DIE SET-#60	EA
52328	CHAIN EZ BREAKER DIE SET-#60-2R	EA
45795	CHAIN EZ BREAKER DIE SET-#80	EA
52330	CHAIN EZ BREAKER DIE SET-#80-2R	EA
46289	CHAIN EZ BREAKER DIE SET-#100	EA
46291	CHAIN EZ BREAKER DIE SET-#550	EA
46293	CHAIN EZ BREAKER DIE SET-#557	EA
45797	CHAIN EZ BREAKER DIE SET-#2040	EA
45799	CHAIN EZ BREAKER DIE SET-#2050	EA
45801	CHAIN EZ BREAKER DIE SET-#2060	EA
REPLACEMENT KITS/REPAIR KITS		
46458	CHAIN EZ BREAKER PUNCH #35/41	EA
46463	CHAIN EZ BREAKER PUNCH #40/2040	EA
46465	CHAIN EZ BREAKER PUNCH #50/2050	EA
46467	CHAIN EZ BREAKER PUNCH #60/2060	EA
46469	CHAIN EZ BREAKER PUNCH #80/557	EA
46473	CHAIN EZ BREAKER PUNCH #100	EA
EZ ACCESSORIES		
55160	CHAIN EZ COUNTER - COMPLETE	EA
57480	EZ CHAIN RACK	EA
61904	EZ CHAIN BS 06-24 WEAR GAUGE	EA
60638	EZ CHAIN 80-240 WEAR GAUGE	EA
60637	EZ CHAIN 35-100 WEAR GAUGE	EA
HANDBREAKERS / ACCESSORIES		
1254	CHAIN BREAKER 35-60	EA
40952	CHAIN BREAKER 60-100	EA EA
40953	CHAIN BREAKER 120-160	EA
41162	CHAIN BREAKER TIP 35-60	EA
41163	CHAIN BREAKER TIP 60-100	EA
41165	CHAIN BREAKER TIP 120-160	EA
37967	CHAIN BREAKER SCREW ASSEMBLY	EA
29583	CHAIN BREAKER SCREW ASSEMBLY	EA
36877	CHAIN PULLER 40-60	EA

EZ Breaker has interchangeable Die Sets that make it EZ to switch from one size chain to another. Each die set will cut only one size of chain. Die sets each sold separately from the base unit.

Made in U.S.A.

