

ENG







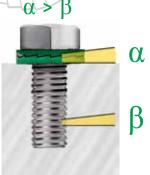
## GROWER TWIN-LOCK® SECURITY SYSTEM DOUBLE SECURITY

To ensure the integrity of fastener thread systems, Twin-Lock security system works by using tension rather than friction, which has been the basis for most traditional fastening methods. This ensures the securing of threaded systems.

Twin-Lock security system consists of two identical flat washers which have a set of cams on one side and a radial knurling on the other side.

### Product working principle

The angle of inclination  $\alpha$  of the washer cam is bigger than the pitch  $\beta$  of the screw thread. When the fastener is tightened, the knurled surfaces grip both the bearing surface of the fastener and the material into which the screw is being fastened. The larger angle of the cam  $\alpha$ , compared to the smaller angle of the screw thread  $\beta$ , will not allow the screw to loosen because of the tension caused by the cam lifting.



#### **PERFORMANCES and ADVANTAGES**

#### Performances

The Twin-Lock washers ensure proper fastening performance for joints under extreme vibrations or dynamic loads.

The exceptional securing performances of Twin-Lock washers are guaranteed by the following technical features:

- The unique cam angle  $\alpha$  of the washer is larger than the pitch angle ß of the screw thread.
- The coefficient of friction of the outside knurled surface of the washer is much higher than the coefficient of friction of the cam surface.
- The hardness of Twin-Lock washers is higher than the strength of all classes of bolt/nut (8.8, 10.9 and 12.9).
- This unique cam system uses tension to create high force in a fastened joint that is subjected to vibrations.

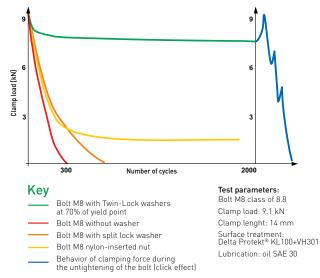
The independent German Institute *Materialprüfungsamt Nordrhein-Westfalen* (MPA NRW) carried out a vibration test with the Twin-Lock washers according to the Standard DIN 65151 (Junker Test) and certified that it is in conformity with the requirements of the Standard DIN 25201:2010 Part 4, Enclosure B (certificate n. 11 0042 11 11-01).

The test showed that the Twin-Lock washers safely lock screws/bolt connections: the clamp force stays almost constant after 2000 cycles and just a minimal amount of tension dissipates at the beginning of the test due to the normal settlement of the fastened joint.

To develop the optimal results of the Twin-Lock washers, the Junker Test Machine was used, in accordance with DIN 65151 Standard, to verify the performance of our washers in the presence of vibrations. After exhaustive testing with the Junker Test Machine, Twin-Lock succeeded in engineering a top performing product in the presence of vibration and dynamic load.

The following diagram shows the optimal security performances of Twin-Lock washers in the presence of vibrations. The blue diagram clarifies that is necessary to increase the clamping force in order to untighten the bolt after 2000 vibration cycles (click effect).

Vibration test with Twin-Lock washers (Junker Test)



#### Advantages

Thanks to its own know-how and the lab tests carried out, Twin-Lock washers can ensure the following main advantages:


- Best locking performance in the presence of vibrations and dynamic loads
- The system works independently from the type of lubrication used and guarantees a secure locking in dry as well as in lubricated conditions. The use of a high quality lubricant in order to maximize the performance of this fastening system is recommended
- Reusable depending on application and environment
- Locking of fixing elements with high as well as low pre-load
- Can be used with any kind of bolt/nut of any class of resistance (up to 12.9)
- No retightening required
- Assembly-friendly system as the pieces are delivered preglued (cams face against cams face)



## THIN LOCK DOUBLE SECURITY

### **ASSEMBLY GUIDE**

#### Positioning



# Positioning with large/ slotted holes and soft

it is recommended to assemble washers with diameter combined with flanged head in order to reduce the unit load on the underlying surface.

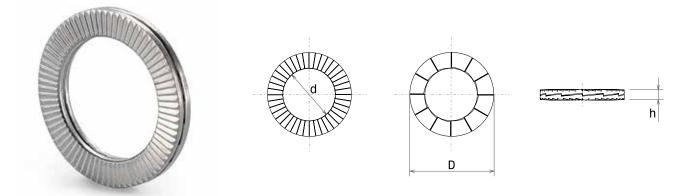




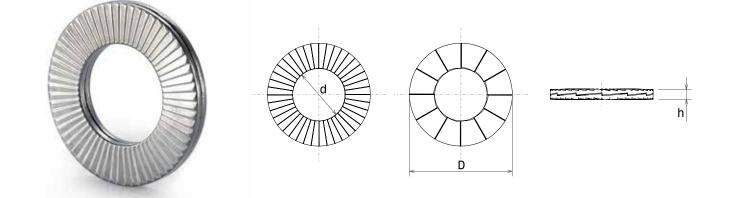
### **DIMENSIONS and PACKAGING**

The Twin-Lock securing system is available in two versions:

• Standard external diameter (normal series) suitable also for counter-sunk bolts



• Enlarged external diameter (large series) suitable for varnished surfaces and soft materials. These washers are preferably to be applied with flanged bolts/screws.



#### THIN LOCK DOUBLE SECURITY

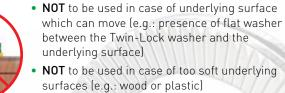
## **USING INSTRUCTIONS**

OK

Those two washers are supplied glued together, in order to avoid any orientation mistake during assembly.

In case of reuse, the correct positioning of the washers - cams face against cams face - has to be checked.





• NOT to be used in presence of very high settlements

• **NOT** to be used in case of underlying surfaces which have a higher hardness than the Twin-Lock washers

- NOT to be used in case of self-locking nuts and threadlockers
- NOT to be used with "left turning" threads

TWIN-LOCK WASHERS IN CARBON STEEL							
Washer's dimension	Bolt size		Inside diameter minmax.	Outside diameter minmax.	Height of the pair minmax.	Weight per 1000 pairs [kg]	Packaging unit [N° of pairs per box]
6.5x10.8	M 6		6.40-6.60	10.60-11.00	1.55-2.05	0.70	200
6.5x13.5			6.40-6.60	13.30-13.70	2.25-2.75	2.00	200
7.2x11.5	1/4"		7.10-7.30	11.30-11.70	1.55-2.05	0.80	200
7.2x13.5			7.10-7.30	13.30-13.70	2.25-2.75	1.80	200
8.7x13.5	М 8	5/16"	8.60-8.80	13.30-13.70	2.25-2.75	1.50	200
8.7x16.6	М8		8.60-8.80	16.40-16.80	2.25-2.75	2.90	200
10.3x16.6	2/	'o <i>"</i>	10.20-10.40	16.40-16.80	2.25-2.75	2.30	200
10.3x21.0	3/8"		10.20-10.40	20.80-21.20	2.25-2.75	4.70	200
10.7x16.6	м	10	10.50-10.90	16.40-16.80	2.25-2.75	2.30	200
10.7x21.0	M 10		10.50-10.90	20.80-21.20	2.25-2.75	4.65	200
11.4x18.5	M 11	7/16"	11.20-11.60	18.30-18.70	2.25-2.75	2.90	200
13.0x19.5	м	10	12.80-13.20	19.30-19.70	2.25-2.75	2.90	200
13.0x25.4	M 12		12.80-13.20	25.20-25.60	3.15-3.65	9.10	100
13.5x19.5	1/2″		13.30-13.70	19.30-19.70	2.25-2.75	2.70	200
13.5x25.4			13.30-13.70	25.20-25.60	3.15-3.65	9.00	100
15.2x23.0	M 14	9/16"	15.00-15.40	22.80-23.20	3.15-3.65	6.20	100
15.2x30.7	14		15.00-15.40	30.50-30.90	3.15-3.65	14.00	100
17.0x25.4	M 14	5/8"	16.80-17.20	25.20-25.60	3.15-3.65	6.60	100
17.0x30.7	M 16		16.80-17.20	30.50-30.90	3.15-3.65	12.70	100
19.5x29.0	M 18		19.30-19.70	28.80-29.20	3.15-3.65	8.50	100
19.5x34.5			19.30-19.70	34.30-34.70	3.15-3.65	15.50	100
20.0x30.7	3/4"		19.80-20.20	30.50-30.90	3.15-3.65	10.20	100
20.0x39.0			19.80-20.20	38.80-39.20	3.15-3.65	22.00	100
21.4x30.7	M 20		21.20-21.60	30.50-30.90	3.15-3.65	9.30	100
21.4x39.0			21.20-21.60	38.80-39.20	3.15-3.65	20.40	100

#### **TWIN-LOCK WASHERS IN STAINLESS STEEL AISI 316L**

Washer's dimension	Bolt size		Inside diameter minmax.	Outside diameter minmax.	Height of the pair minmax.	Weight per 1000 pairs [kg]	Packaging unit [N° of pairs per box]
6.5x10.8	M 6		6.40-6.60	10.60-11.00	1.75-2.25	0.90	200
6.5x13.5			6.40-6.60	13.30-13.70	1.75-2.25	1.65	200
7.2x11.5	1/4"		7.10-7.30	11.30-11.70	1.75-2.25	0.95	200
7.2x13.5			7.10-7.30	13.30-13.70	1.75-2.25	1.55	200
8.7x13.5		5/16"	8.60-8.80	13.30-13.70	1.75-2.25	1.25	200
8.7x16.6	M 8		8.60-8.80	16.40-16.80	1.75-2.25	2.35	200
10.3x16.6	3/8"		10.20-10.40	16.40-16.80	1.75-2.25	1.95	200
10.3x21.0			10.20-10.40	20.80-21.20	1.75-2.25	3.95	200
10.7x16.6	M 10		10.50-10.90	16.40-16.80	1.75-2.25	1.90	200
10.7x21.0	IVI	10	10.50-10.90	20.80-21.20	1.75-2.25	3.85	200
11.4x18.5	M 11	7/16"	11.20-11.60	18.30-18.70	1.75-2.25	2.60	200
13.0x19.5	м		12.80-13.20	19.30-19.70	1.75-2.25	2.50	200
13.0x25.4	IM	IZ	12.80-13.20	25.20-25.60	2.75-3.25	8.70	100
13.5x19.5	1/2"		13.30-13.70	19.30-19.70	1.75-2.25	2.35	200
13.5x25.4			13.30-13.70	25.20-25.60	2.75-3.25	8.40	100
15.2x23.0	M 17	9/16"	15.00-15.40	22.80-23.20	2.75-3.25	5.20	100
15.2x30.7	M 14	7/10	15.00-15.40	30.50-30.90	2.75-3.25	13.30	100
17.0x25.4	M 14	6 5/8"	16.80-17.20	25.20-25.60	2.75-3.25	6.30	100
17.0x30.7	M 16		16.80-17.20	30.50-30.90	2.75-3.25	11.90	100
19.5x29.0	M 18		19.30-19.70	28.80-29.20	2.75-3.25	8.30	100
19.5x34.5			19.30-19.70	34.30-34.70	2.75-3.25	15.30	100
20.0x30.7	3/4"		19.80-20.20	30.50-30.90	2.75-3.25	9.60	100
20.0x39.0			19.80-20.20	38.80-39.20	2.75-3.25	21.00	100
21.4x30.7	M 20		21.20-21.60	30.50-30.90	2.75-3.25	8.55	100
21.4x39.0			21.20-21.60	38.80-39.20	2.75-3.25	20.50	100

Dimensions in mm



Dimensions in mm

### MATERIALS and SURFACE TREATMENTS

The Twin-Lock securing system is available in different materials and surface treatments; all in compliance with the regulations of RoHs/ELV and Reach.

#### ➤ Materials

- Carbon steel, hardness 465-550 HV 10 after hardening and tempering
- Stainless Steel AISI 316L according to EN 10088-1.4404, surface hardness > 550 HV 0.05 after surface hardening (Kolsterising®)

#### Surface Treatments

- Delta Protekt<sup>®</sup> KL100 + VH301 Cr6 free, red corrosion resistance min. 600 hours (salt spray corrosion test according to ISO 9227)
- Mechanical Zinc-plating + sealing Cr6 free, red corrosion resistance min. 600 hours (salt spray corrosion test according to ISO 9227)





TWIN-LOCK® securing system successfully succeeded the Junker Test according to the Standard DIN 25201-4 edition 2010 and was certified by



### TWIN-LOCK WASHERS GUIDELINE

	Twin-Lock in CARBON STEEL	Twin-Lock in STAINLESS STEEL	
Type of material	Carbon Steel	EN 10088	
Material number	-	1.4404 (AISI 316L)X2CrNiMo17-12-2	
Environment of application	General applications in non aggressive environments and with low temperature.	For aggressive environment, non acid/chloride environments No acid chlorine, fluoride, sulphuric.	
Material standard treatment	Quenched and tempered	Surfaced hardened (Kolsterising®)	
Hardness of the washer*	465 - 550 HV 10	≥ 550 HV 0.05	
Standard surface treatment	Delta Protekt® Base coat KL100 Top coat VH301	None	
Corrosion resistance	Corrosion resistance min. 600 hours red rust (ISO 9227)	PREN 27**	
Bolt grades	Up to 12.9	Up to A4-80	
Temperature range***	From -20°C to 200°C	From -150°C to 500°C	
Available dimensions	From M6 up to M20 From 1/4" up to 3/4"	From M6 up to M20 From 1/4" up to 3/4"	
Available washers	Standard external diameter From M6 up to M20 From 1/4" up to 3/4" Enlarged external diameter From M6 up to M20	Standard external diameter From M6 up to M20 From 1/4" up to 3/4" Enlarged external diameter From M6 up to M20	
	From 1/4" up to 3/4"	From 1/4" up to 3/4"	

- \* The hardness of the underlying surfaces must be lower than the hardness of the Twin-Lock washers to guarantee their mechanical locking function (see table above).
- \*\* PREN (Pitting Resistance Equivalent Number) = %Cr + 3,3x%Mo + 16x%N. The figures indicated in the table refer to the base material.
- \*\*\* Temperatures shown in the table are just recommendations. The locking function is not affected within the specification stated.



Distribuido por:

#### BOLLHOFF

#### Bollhoff, s.a.

C/Valportillo I, núm. 7-A4 28108 Polígono Industrial de Alcobendas, Madrid Tel.: +34 91 592 23 01/ +34 91 661 91 88 - Ext. 101 Fax: +34 91 661 67 64 E-Mail: info\_es@bollhoff.com - Internet: www.bollhoff.es