

SANDING BENCHES



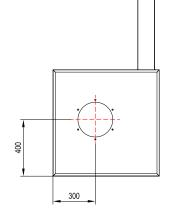


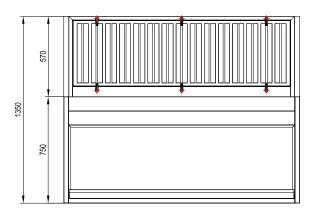


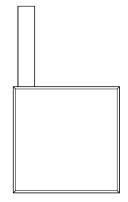
Our sanding benches are suitable for all processes where harmful dust is produced: wood sanding, deburring metals, welding operations. They are made of zinc-coated sheet extra-thick. They can be supplied with removable side walls to facilitate the support of large pieces. At the bottom they are accompanied by one or two collection boxes for the heaviest materials.

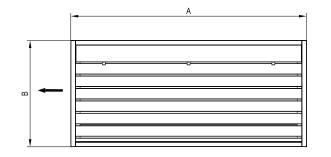


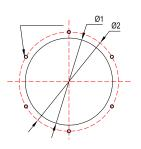














Mod.	А	В	SUCTION		
			Ø1	Ø2	Х
	[mm]	[mm]	[mm]	[mm]	^
BA - 800	800	750	180	213	5
BA - 1200	1200	750	250	281	6
BA - 1600	1600	750	280	313	6
BA - 2000	2000	750	300	333	6